

**Project:** 

**Item Number:** 

Quantity:

## FORCED AIR COLD PAN DROP-INS



#### **DESCRIPTION**

Vollrath's made-in-the U.S.A Forced Air Drop-ins feature dual forced air that flows across two sides for more even and consistent chilling. A simple to operate On/Off switch can be custom mounted for operator convenience.

Modular drop-in orders cannot be canceled or returned.

#### WARRANTY

All models shown come with Vollrath's standard warranty against defects in materials and workmanship. Additional four years on compressor. For full warranty details, please refer to www.Vollrath.com.

## **AGENCY LISTINGS**





Meet NSF7 performance testing for open top refrigerated buffet units

Due to continued product improvement, please consult www.vollrath.com for current product specifications.

### **ITEMS**

Item No.	Description
FC-4C-03120-FA	3 Pan Forced Air Cold Drop-in
FC-4C-04120-FA	4 Pan Forced Air Cold Drop-in
FC-4C-05120-FA	5 Pan Forced Air Cold Drop-in

#### **FEATURES**

- Dual forced air flows across two sides for more even and consistent chilling.
- Uses R513A a non-flammable low global warming potential (GWP) refrigerant.
- On/off switch, with 4ft. (1.2 m) cord, can be mounted to any side of cabinet.
- Shallow recess for more prominent food display.
- Top is 18-gauge 300 series stainless steel, with a flat work surface around the opening and die stamped with full-perimeter drip edge.
  A molded breaker gasket is fitted under the drip edge.
- Seamless well is 18-gauge 300 series stainless steel.
- Exterior housing is 18-gauge galvanized steel.
- The inner well assembly is insulated with foamed-in-place polyurethane foam insulation.
- · Accepts food pans up to 6" (15.2 cm) deep.
- Factory set cold control on compressor provides mini-defrost with every compressor off cycle.
- · Condensing unit suspended below well.
- 3/4" (1.9 cm) integral drain is standard.
- Unit comes with 6 ft. (1.5 m) cord and plug and does not require hard wiring.

#### **CLEARANCE AND ENVIRONMENT REQUIREMENTS**

- Countertop: Minimum 30" (76.2 cm) high
- Clearance: Zero clearance installation on all sides and 3" (7.6 cm) clearance from the condenser air inlet and outlet openings.
- This unit is made for use in an ambient temperature below 86 °F (30 °C). Use in warmer temperatures will take unit out of NSF compliance. Modifying refrigeration parameters may void the warranty.
- Requires a minimum of 80 square inches for fresh air intake and a minimum of 80 square inches for exhaust. See back page for details.
- Must be used with adapter bars and/or templates.
- · Indoor use only.

#### **For Best Performance**

- Prevent drafts and room air currents from disturbing the curtain of cold air immediately above the food pans.
- Limit room relative humidity to 60% maximum to reduce cooling coil frost build-up.

<b>Approvals</b>	Date			



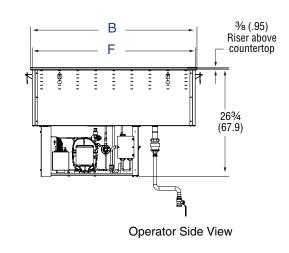
1236 North 18th Street Sheboygan, WI 53081-3201 U.S.A. Main Tel: 800.624.2051 or 920.457.4851 Main Fax: 800.752.5620 or 920.459.6573 Customer Service: 800.628.0830

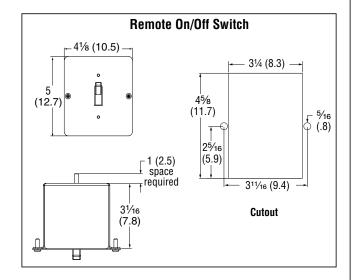
Canada Customer Service: 800.695.8560

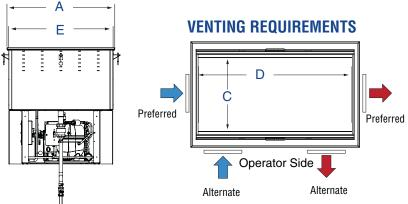
Technical Services techservicereps@vollrathco.com Induction Products: 800.825.6036 Countertop Warming Products: 800.354.1970 All Other Products: 800.628.0832

# FORCED AIR COLD PAN DROP-INS

## **DIMENSIONS** (Shown in inches (cm))







## **PAN PLACEMENT**



For proper distribution of cold air over the food, the tops of the food pans/containers must be at least 1"(2.5) below the top surface of the unit.

Customer supplied louvers must be installed in the surrounding cabinet to ensure adequate ventilation. One intake and one discharge louver are required. The preferred louver location is the short ends of

## **SPECIFICATIONS**

Side View

SI EGII IGATIONS																	
		Dimensions									Peak						Straight
		Overall		Inner		Drop-in Cutout					Heat of						Blade
Item No.	Pan Size	Α	В	r	D	Е	F	Louvers			Rejection (BTUH)			Н7	Amne	Dlua	Receptacle
ILCIII IVU.	SIZE	Α	D	U	ע	L	•	LUUVEI3	LD (NY)	(1117)	(61011)	Ullarye	VUILS	112	Miliha	riuy	120V
FC-4C-03120-FA	Three	ее	411/2		371/8	6.2)	40¾	8 x 10 (20.3 x 25.4)	112		4800	7 oz.	120	60	8.5	NEMA 5-15P	
			(105.4)		(96.2)		(103.5)		(50)	1/3							[] []w)
FC-4C-04120-FA	Four	26 (66)	54¾	195/16	505/8		54		138								
			(170)	(50.6)	(128.6)		(137.2)		(62.6)								
FC-4C-05120-FA	Five	ive	68		63%		671/4		165	5/8	8800	11 oz			10.5		5-15R
			(172.7)		(161)		(170.8)		(74.8)						10.5		

Vollrath drop-ins are made to order and cannot be returned. It is the responsibility of the installer to ensure cut-outs on new installations are correct, or retrofit installation dimensions match up with Vollrath product dimensions. Vollrath will not guarantee NOTICE: that our models retrofit with specific competitive models (as competitive specifications can change without notice). We recommend countertop cut-outs be made after receipt of the Vollrath drop-in to ensure proper fit prior to cutting into countertop materials.

NOTICE: Do NOT modify the cord or plug. Modification may damage the drop-in or cause injury, and will void the warranty.



The Vollrath Company, L.L.C. 1236 North 18th Street Sheboygan, WI 53081-3201 U.S.A.

Main Tel: 800.624.2051 or 920.457.4851 Main Fax: 800.752.5620 or 920.459.6573

Customer Service: 800.628.0830 Canada Customer Service: 800.695.8560 **Technical Services** techservicereps@vollrathco.com Induction Products: 800.825.6036 Countertop Warming Products: 800.354.1970 All Other Products: 800.628.0832