

Project:

**Item Number:** 

Quantity:

# CONVERTIBLE CONVEYOR TOASTERS - 300-900 SLICES PER HOUR\* (MODELS JT2HC AND JT3HC)





### **DESCRIPTION**

Vollrath's Convertible Conveyor Toasters quickly and easily convert from standard toaster to pass-through, offering the benefit of two units in the footprint of one. They provide the flexibility for medium volume restaurants to toast bread and bagels as well as toast sandwiches and melt cheese in one unit. Independent speed and heat controls and Standby Mode for each chamber for added versatility and energy efficiency.

#### WARRANTY

- Warrantied parts: The warranty period is 2 year parts, 1 year labor.
- Heater tubes: The warranty period is 1 year parts and labor. Heater tube glass damage is not covered by this warranty.
- For full warranty details, please refer to www.Vollrath.com.

#### AGENCY LISTING





\* Slices per hour is based on maximum conveyor speed. Conveyor speed determines toasting time and affects color and texture of the toast. Results may vary based upon type of bread, color and texture preference.

Due to continued product improvement, please consult www.vollrath.com for current product specifications.

### **ITEMS**

TI E III O									
		Conveyor		Slices Per Hour*					
Item No.	Model No.	Width	Voltage	(Up to)					
CVT4-120300	JT2HC	10½" (26.7 cm)	120	300					
CVT4-208550			208	550					
CVT4-220550			220	550					
CVT4-240550			240	550					
CVT4-208900	ЈТЗНС	14½" (36.8 cm)	208	900					
CVT4-220900			220	900					
CVT4-240900			240	900					

#### **FEATURES**

- · Stainless steel and aluminized steel construction.
- Easily converts from conveyor toaster to pass-through toaster.
- · Variable speed control allows for real-time adjustments.
- Variable top and bottom heat control.
- Adjustable product openings offers additional heat control.
- Forced convection toasting promotes uniform results and energy efficiency.
- Energy efficient, fast reacting, quartz heaters.
- Standby mode saves up to 75 percent energy during slow periods when unit is not in use and allows machine to quickly return to full power.
- Adjustable legs.
- High-quality components, including heavy-duty drive chain.
- High-temperature bearings ensure smooth operation and do not require lubrication.
- High-quality, insulated wires help prevent against dry rotting and cracking.
- High-temperature thermoplastic terminal blocks with stainless steel clamping provides superior connections; designed for ease of serviceability.
- Maintenance-free drive system; stainless steel drive chain does not require lubrication.
- Fan control switch senses temperature of unit and keeps fan running until unit is completely cool.
- 4½ ft. (1.4 m) cord with plug.
- Made in the ÚSA.

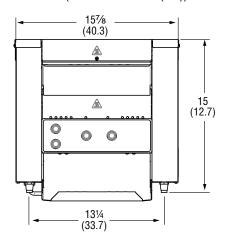
### **CLEARANCE AND ENVIRONMENT REQUIREMENTS**

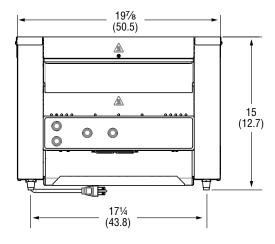
- Do not place on surfaces or near walls, partitions or kitchen furniture unless they are made of non-combustible material or clad with non-combustible heat-insulating material. Toasters must not be used near or below curtains and other combustible materials.
- Maximum ambient temperature: 104° F (40 ° C).

Approvals	Date

# CONVERTIBLE CONVEYOR TOASTERS - 300-900 SLICES PER HOUR\* (MODELS JT2HC AND JT3HC)

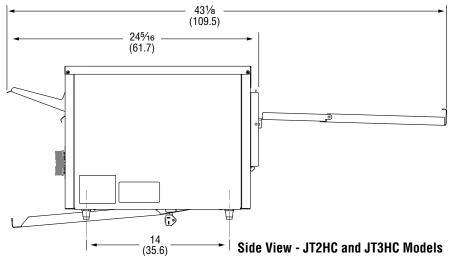
# **DIMENSIONS** (Shown in inches (cm))





Front View - JT2HC Models

Front View - JT3HC Models

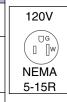


# **SPECIFICATIONS**

Item No.	Model	Slices per Hour (Up to)*	Conveyor Width In (CM)	Product Clearance In (CM)	Voltage	Watts	Amps	Hz	Weight	Plug
CVT4-120300		300 550	10½ (26.7)	Adjustable 1½ (3.8) to 3 (7.6)	120	1700	14.2	60	45 (20.4)	NEMA 5-15P
CVT4-208550	JT2HC				208	2800	13.5		65 (29.5) -	NEMA 6-20P
CVT4-220550					220		12.7			
CVT4-240550					240		11.7			
CVT4-208900	JT3HC 900	900	14½ (36.8)		208	3600	17.3			NEMA 6-30P
CVT4-220900					220		16.4			
CVT4-240900		(00.0)		240		15			0 001	

<sup>\*</sup> Slices per hour is based on maximum conveyor speed. Conveyor speed determines toasting time and affects color and texture of the toast. Results may vary based upon type of bread, color and texture preference.

## Receptacles









Outperform every day."

www.vollrath.com

The Vollrath Company, L.L.C.

1236 North 18th Street Sheboygan, WI 53081-3201 U.S.A.

Main Tel: 800.624.2051 or 920.457.4851 Main Fax: 800.752.5620 or 920.459.6573 Customer Service: 800.628.0830 Canada Customer Service: 800.695.8560

**Technical Services** techservicereps@vollrathco.com Toasters: 1.800.309.2250

All Other Products: 1.800.628.0832