


Project:

Item Number:

Quantity:

NSF7 REFRIGERATED SHORT SIDE COLD PAN DROP-IN



DESCRIPTION

Vollrath's NSF7 Refrigerated Short Side Cold Pan Drop-ins hold prechilled cold food at proper serving temperature. Food pans can be turned sideways for a more narrow presentation.

Refrigerated cold drop-ins are best used for holding periods up to 4 hours. For best performance, stainless steel containers are recommended.

Note: Drop-in orders cannot be canceled or returned.

False Bottom Options

Optional perforated false bottom is nominal 1" (2.5 cm) high and constructed of 18-gauge 300 series stainless steel. False bottom will reduce well depth by 1 inch.

Drop-In Model	False Bottom Model
FC-4CS-02120-N	70100 – Quantity 2
FC-4CS-03120-N	70100 – Quantity 3
FC-4CS-04120-N	70100 – Quantity 4

WARRANTY

All models shown come with Vollrath's standard warranty against defects in materials and workmanship. For full warranty details, please refer to www.Vollrath.com.

AGENCY LISTINGS





Meets NSF7 performance testing for open top refrigerated buffet units.

Due to continued product improvement, please consult www.vollrath.com for current product specifications.

ITEMS

Item No.	Description
FC-4CS-02120-N	Two Pan
FC-4CS-03120-N	Three Pan
FC-4CS-04120-N	Four Pan

FEATURES

- · Flange and fabricated well are 300 series stainless steel
- Uses R513A, a non-flammable low Global Warming Potential (GWP) refrigerant
- Designed for top-mount installation
- Includes gasket for under drip edge
- Includes standard mounting clips for use on counters up to 3" (7.6 cm) thick for easy installation
- Flat work surface around opening
- A full-perimeter drip edge contains spills and condensation within the stainless steel countertop area of the drop-in
- A 3" (7.6 cm) recess lowers the food pan below the work surface to minimize the impact of ambient air
- The deep well is designed to accommodate standard 12" x 20" (30.5 x 50.8 cm) pans with adaptor bars
- 1" (2.5 cm) integral drain
- Refrigeration coils surround the exterior side walls of well for maximum cooling
- High-density polyurethane foam insulation surrounds the exterior of the well to provide the most efficient performance and energy savings
- Condensing unit suspended below well
- Exterior housing is 20-gauge galvanized steel
- Remote On/Off switch with 4 ft. (122 cm) cord
- 6 ft. (183 cm) cord with plug, does not require hard wiring

CLEARANCE AND ENVIRONMENT REQUIREMENTS

- Zero clearance installation on all sides.
- Indoor use only. Room temperatures and HVAC can effect performance temperatures.
- For best performance, prevent drafts and room air currents from disturbing the curtain of cold air immediately above the food pans.
- This unit is made for use in an ambient temperature below 86 °F (30 °C). Using in warmer temperatures will take unit out of NSF compliance. Modifying refrigeration parameters may void the warranty.
- Requires a minimum of 80 square inches for fresh air intake and a minimum of 80 square inches for exhaust. See back page for details.

Approvals	Date



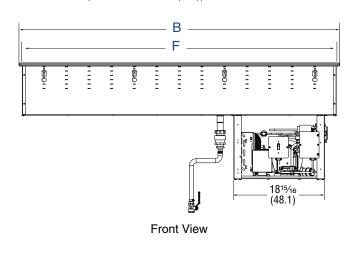
The Vollrath Company, L.L.C.

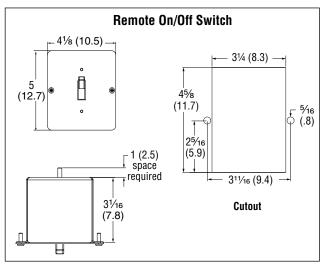
1236 North 18th Street Sheboygan, WI 53081-3201 U.S.A. Main Tel: 800.624.2051 or 920.457.4851 Main Fax: 800.752.5620 or 920.459.6573

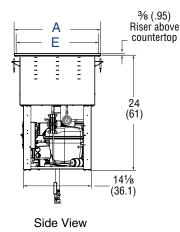
Customer Service: 800.628.0830 Canada Customer Service: 800.695.8560 Technical Services techservicereps@vollrathco.com Induction Products: 800.825.6036 Countertop Warming Products: 800.354.1970 All Other Products: 800.628.0832

NSF7 REFRIGERATED SHORT SIDE COLD PAN DROP-IN

DIMENSIONS (Shown in Inches (cm))

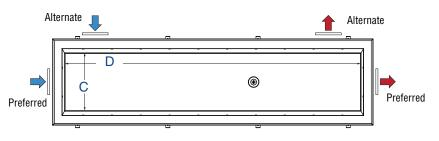






VENTING REQUIREMENTS

Customer supplied louvers must be installed in surrounding cabinet to ensure adequate ventilation. One intake and one discharge louver are required. Preferred louver location is the short ends of the cabinet.



Top View

SPECIFICATIONS

					Dimensions						Peak					
	Pan	Ov	erall		iner		op-in Itout		_		Heat of Rejection					.
Item No.	Size	A	В	C	U	E	F	Louvers	LR (KG)	(HP)	(BTUH)	Charge	volts	HZ	Amps	Plug
FC-4CS-02120-N	Two		457/16		407/8		4411/16		112							
FU-4U3-U212U-N 1	TWO		(115.4)		(103.8)		(113.5)	8 x 10	(50)	1 /E	2800				2.5	
FO 400 00400 N	T1	18	667/8	12	61%	175/16		(20.3 x		1/5	2000	7	400		3.5	NEMA
FC-4CS-03120-N T	inree (4	(45.7)	(170)	(30.5)	(156.5)	(44)	(168)	25.4)	(62.6)			7 oz.	120	60		5-15P
FO 400 04400 N	_		881/4		823/8		879/16		165	4 10	4000				7.0	1
FC-4CS-04120-N	Four		(224.2)		(209.2)		(222.4)		(74.8)	1/3	4800				7.8	

Straight Blade Receptacle



NOTICE: Vollrath drop-ins are made to order and cannot be returned. It is the responsibility of the installer to ensure cut-outs on new installations are correct, or retrofit installation dimensions match up with Vollrath product dimensions. Vollrath will not guarantee that our models retrofit with specific competitive models (as competitive specifications can change without notice). We recommend countertop cut-outs be made after receipt of the Vollrath drop-in to ensure proper fit prior to cutting into countertop materials.

NOTICE: Do NOT modify the cord or plug. Modification may damage the drop-in or cause injury, and will void the warranty.



The Vollrath Company, L.L.C.

1236 North 18th Street Sheboygan, WI 53081-3201 U.S.A.

Main Tel: 800.624.2051 or 920.457.4851 Main Fax: 800.752.5620 or 920.459.6573 Customer Service: 800.628.0830

Canada Customer Service: 800.628.0830 Canada Customer Service: 800.695.8560 Technical Services techservicereps@vollrathco.com Induction Products: 800.825.6036 Countertop Warming Products: 800.354.1970 All Other Products: 800.628.0832

© 2019 The Vollrath Company L.L.C.

Form Number L36191

8/28/19