





- Industry Exclusive: Full-depth lower interior maximizes storage options
- Industry Leading: Variable speed compressor delivers maximum energy efficiency, faster temperature response, and quieter operation
- · Stainless steel interior
- Stainless steel cabinet, toe kick, and accents
- U-Adjust Interior: 19 adjustable positions
- Seven removable, full-extension wine racks
- Wine racks accommodate a variety of bottle shapes and sizes and can be configured to store champagne and magnum bottles
- Convection cooling system provides a quick cool down and consistent temperature
- Temperature range: 33°F 70°F







Integrated Frame



Integrated Solid

Additional Options

- Accessory panels are designed for easy installation on Integrated models
- Stainless lock model available



Stainless Handleless Panel



Stainless Lock Model

- Adjustable bright white or blue LED lighting
- Soft close door with articulating hinge
- Volume of 2.9 cu ft holds up to 28 wine bottles (750 ml)
- Digital touch pad control with blue LED display
- Stainless steel handle (7/8" diameter)
- Integrated model requires 3/4" custom door panel and handle (not supplied by U-Line)
- Field reversible door is shipped right-hand hinged
- Built-in or freestanding
- Four adjustable leveling legs

Model Details

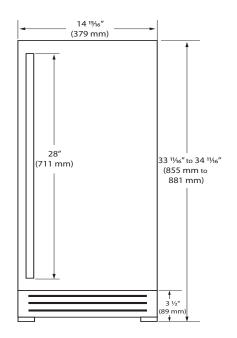
Model	Voltage/Hz	Door Swing	Finish	Shipping Weight
UHWC515-SG01A	115 / 60	Field Reversible	Stainless Frame	105 lb
UHWC515-SG41A	115 / 60	Right-Hand Hinged	Stainless Frame (with lock)	105 lb
UHWC515-SG51A	115 / 60	Left-Hand Hinged	Stainless Frame (with lock)	105 lb
UHWC515-IG01A	115 / 60	Field Reversible	Integrated Frame	103 lb
UHWC515-IS01A	115 / 60	Field Reversible	Integrated Solid	88 lb

Accessories

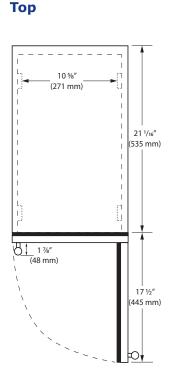
Model	Description	Finish	Shipping Weight
ULAGRILLE15	Adjustable Grille (Accepts Integrated Panel)	Black	1.5 lb
ULASHP15FRAME	Stainless Handleless Panel Frame	Stainless	5 lb
ULASHP15SOLID	Stainless Handleless Panel Solid	Stainless	6 lb



Dimensions Front



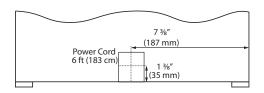
*Add $\frac{1}{2}$ " for Integrated models with **Side** 3/4" integrated panel installed. 24 ¹³/₁₆" (583 mm) (630 mm) 24 1/4" (616 mm) 17 1/2" (445 mm) 4 %" (111 mm) ^{*}



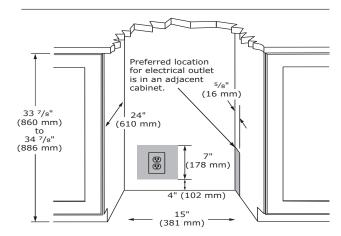
Specifications

Model	HWC515	
Amps: Running	1.2	
Capacity: Bottle (12 oz)	N/A	
Capacity: Can (12 oz)	N/A	
Capacity: Volume (cu ft)	2.9	
Capacity: Wine Bottle (750 ml)	28	
Dimensions: Product Depth	22 ¹⁵ / ₁₆ " / 583 mm	
Dimensions: Product Height (Min.)	33 ¹¹ / ₁₆ " / 855 mm	
Dimensions: Product Width	14 ¹⁵ / ₁₆ " / 379 mm	
Energy Consumption: Avg. Per Year	255 - 285 kWh	
ENERGY STAR (glass door)	No	
ENERGY STAR (solid door)	Yes	
Product Weight: Max	105 lb	
Refrigerant Type:	R600a	
Sabbath (Star K Certified)	Yes	
Temperature Range	33°F - 70°F	

Back



Cabinet Cut-Out



Warranty

- 1 Year (parts & labor) / 5 year sealed system (parts)
- 2 Year (parts & labor) / 5 year sealed system (parts) upgrade at no cost with product



See complete warranty for details



Installation Notes

- No additional clearance is needed for ventilation
- Do not obstruct front grille air flow









Please visit u-line.com to view this model's User Guide & Service Manual. All Specifications are subject to change without notice.