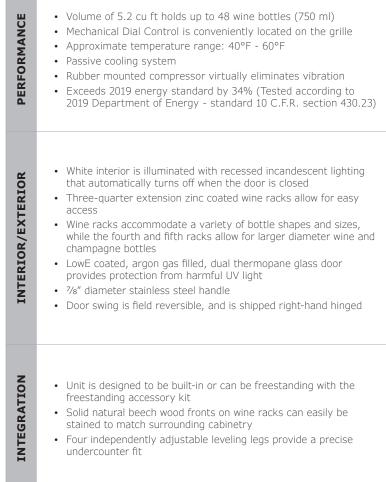
PRODUCT SPECIFICATIONS



1024WC • 24" Wine Captain[®] Model • 1000 Series



FEATURES & BENEFITS



MODEL DETAILS

STAINLESS

FRAME

Model	Voltage/Hz	Door Swing	Finish	Shipping Weight
U-1024WCS-00B	115 / 60	Field Reversible	Stainless Frame	133 lb

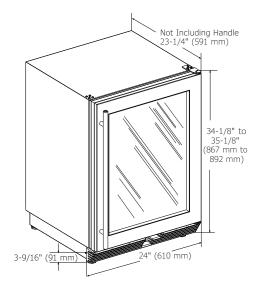
ACCESSORIES

Model	Description	Finish	Shipping Weight
U-FSK-B	Freestanding Kit	Black	3 lb

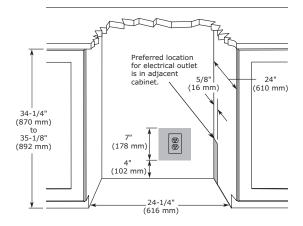


1000 Series • 24" Wine Captain® Model • 1024WC

DIMENSIONS



CABINET CUT-OUT



INSTALLATION NOTES

When installing adjacent to wall, ensure 2 $^{1\!/\!2''}$ clearance on hinged side for 90° door opening, allowing ample room for door handle.

Cutout includes the additional $\frac{1}{4}$ width overall to ensure proper installation.

No additional clearance around sides, top or rear of unit is needed for ventilation.

Do not obstruct front grille air flow.

SPECIFICATIONS

Model	1024WC	
Amps: Running	2.4	
Capacity: Volume (cu ft)	5.2	
Capacity: Wine Bottle (750 ml)	48	
Control Type	Mechanical Dial	
Dimensions: Product Depth	23 ¼" / 591 mm	
Dimensions: Product Height	34 ¼s" / 867 mm	
Dimensions: Product Width	24" / 610 mm	
Energy Consumption: Avg. Per Year	130 kWh	
ENERGY STAR	N/A	
Product Weight: Max	123 lb	
Refrigerant Type	R134a	
Sabbath (Star K Certified)	No	
Temperature Range	40°F - 60°F	

COOLING SYSTEM



ELECTRICAL REQUIREMENTS

This unit requires a grounded, polarized 115 VAC, 60 Hz, 15 A power supply (normal household current).



Please visit u-line.com to view this model's User Guide & Service Manual. All Specifications are subject to change without notice.