

4184 E. Conant st. Long Beach, CA 90808 Tel. 800-500-3519 Fax. 310-900-1066 www.turboairinc.com

Project :		
Model #:		
Item #:	Qty:	
Available W/H:		
Approval :		

Heavy Duty Slicer - Manual

Heavy Duty Premium Slicers

Model: GS-12M



== FEATURES & BENEFITS ==_

■ 1/2 HP knife motor

Powerful $\frac{1}{2}$ HP knife motor assures peak performance when slicing the toughest products.

■ Powerful gear driven knife motor

German Knife's heavy-duty gear drive system provides years of maintenance free reliability without down time. No belts to slip or break.

Half-permanently lubricated worm gears

Worm gears are made of Nytratron that is self-lubricated plastic made in Germany for high-speed equipment.

Stainless steel receiving plate

■ Stainless steel for food zone

Stainless steel food contact zone provides easy to clean surfaces and won't chip or peel. $% \label{eq:contact}$

Oil lubrication system on top and bottom slide shaft

Oil lubrication system on top and bottom slide shaft provides smooth sliding for the chute compared with competing brands.

■ Top mount knife sharpener

■ Ergonomic style chute handle

Comfortable and stable ergonomic style grip on the chute handle provides easy glide manual operation.

■ Knife blade

Knife made in Germany holds the cutting edge longer requires less sharpenings, corrosion resistant and provides precise cuts.

Heavy stainless steel end weight

Heavy end weight lets you slice tiny pieces to the end and eliminates waste.

Operator side end weight rod

By placing the weight rod on the operator side of the chute, the product is held tighter for slicing.

Safe knife cleaning

German Knife heavy duty slicers are equipped with a permanently attached knife ring guard and interlock knife cover.

Slice thickness adjustment

Precise thickness adjustment lets you slice from tissue thin to 1" thick.

Model	Knife Motor HP	Chute Motor HP	Crated Weight (lbs.)	L x D x H (inches)
GS-12M	1/2	-	153	255/8 x 233/8 x 235/8

(unit: inch)

Heavy Duty Slicer - Manual

Model: GS-12M

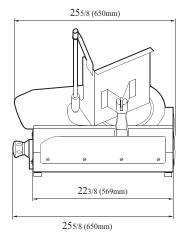
ELECTRICAL DATA				
Knife Motor	1/2HP • 1ph • AC115V • 60Hz			
Chute Motor	-			
Speed	-			
DIMENSIONAL DATA				
Diameter of Knife	12			
Slices Thickness	Tissue thin ~ 1" thick			
Foot Print (in.)	173/4 x 223/8			
Ext. Length Overall (in.)	255/8 (650mm)			
Ext. Depth Overall (in.)	233/8 (594mm)			
Ext. Height Overall (in.)	235/8 (599mm)			
Net Weight (lbs.)	130			
Gross Weight (lbs.)	153			
Box Dimensions (L x D x H) (in.)	291/2 x 281/4 x 271/2			

Design and specifications subject to change without notice. Actual shipping weight may differ due to extra packing materials for product protection.

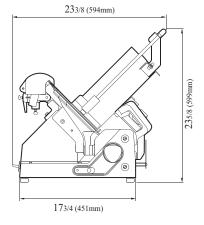
■ WARRANTY: 2 Year Parts and Labor Warranty

■ Vegetable Hopper Available

PLAN VIEW



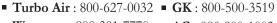
FRONT VIEW



SIDE VIEW

Ver.20210430





■ Warranty: 800-381-7770 ■ AC: 888-900-1002









