

ITEM NO:	
PROJECT:	
DATE	

Non-Refrigerated Self-Service Case

	NR3647DSSV
П	NR4847DSSV

Lengths include end panels 35-3/4"L x 33"D x 47-1/8"H 47-3/4"L x 33"D x 47-1/8"H



## **STANDARD FEATURES**

- NOTE: Glass warranty only applicable to first point of delivery
- (2) Levels of clear glass shelving removable and adjustable on 1" centers
- LED top & shelf lights
- One piece formed ABS plastic tub
- One year parts & labor warranty

Black   Painted (non-stock colors, specify RAL#)   Painted (stock colors, specify RAL#)   Painted (premium) Confirm pattern/grain direction   Pattern/grain direction   Pattern/grain direction   Painted (premium) Confirm painted (premium) Confirm pattern/grain direction   Pain			
Painted (stock colors, specify RAL#)   Stainless steel	Features	Standard	Options
Stainless steel     NOTE: Interior color must be FDA & NSF approved     Painted (stock colors, specify RAL#)     Stainless steel     Pantel Exterior     Laminated (non-premium) Confirm     pattern/grain direction     Stainless steel     Daminated (premium) Confirm pattern/grain direction     Stainless steel     Stainless steel     Stainless steel     Stainless steel     Base     Base     Pull end panel     No end panel     Painted (stock colors, specify RAL#)     Stainless steel     Painted (stock colors, specify RAL#)     Stainless steel     Data     D	FRAME EXTERIOR COLOR	□ Black	
Black   NOTE: Interior color must be FDA & NSF approved Painted (stock colors, specify RAL#)   Stainless steel   Laminated (non-premium) Confirm pattern/grain direction   Stainless steel   Laminated (premium) Confirm pattern/grain direction   Stainless steel   No end panel   No end panel   No end panel   No end panel   Stainless steel   Stainless ste			□ Painted (stock colors, specify RAL#)
Painted (stock colors, specify RAL#) Stainless steel  Dance			□ Stainless steel
Stainless steel   Stainless steel   Laminated (non-premium) Confirm pattern/grain direction   Stainless steel   Laminated (premium) Confirm pattern/grain direction   Stainless steel   Stainl	INTERIOR COLOR	□ Black	□ NOTE: Interior color must be FDA & NSF approved
Laminated (non-premium) Confirm pattern/grain direction   Stainless steel			□ Painted (stock colors, specify RAL#)
pattern/grain direction   Stainless steel    BASE SUPPORT   Adjustable, locking casters   6"H stainless steel legs    No end panel   No end panel    No end panel   Painted (stock colors, specify RAL#)    Stainless steel    OWER FRONT PANEL   Black   Painted (stock colors, specify RAL#)    Stainless steel    OWER REAR PANEL   Black   Painted (stock colors, specify RAL#)    Stainless steel    OWER REAR PANEL   Black   Painted (stock colors, specify RAL#)    Stainless steel    OWER REAR PANEL   Solid back panel   Clear glass rear sliding doors    Reflective glass rear sliding doors    Reflective glass rear sliding doors    LED 3500K w/ frosted lens    LED 4000K w/ frosted lens    ELECTRICAL CONNECT   6' Straight blade power cord    Electrical leads (non-refrigerated)    MISCELLANEOUS    ON end panel    No end panel    Painted (stock colors, specify RAL#)    Stainless steel    Painted (stock colors, specify RAL#)    Stainl			□ Stainless steel
pattern/grain direction   Stainless steel    BASE SUPPORT   Adjustable, locking casters   6"H stainless steel legs    No end panel   No end panel    No end panel   Painted (stock colors, specify RAL#)    Stainless steel    OWER FRONT PANEL   Black   Painted (stock colors, specify RAL#)    Stainless steel    OWER REAR PANEL   Black   Painted (stock colors, specify RAL#)    Stainless steel    OWER REAR PANEL   Black   Painted (stock colors, specify RAL#)    Stainless steel    OWER REAR PANEL   Solid back panel   Clear glass rear sliding doors    Reflective glass rear sliding doors    Reflective glass rear sliding doors    LED 3500K w/ frosted lens    LED 4000K w/ frosted lens    ELECTRICAL CONNECT   6' Straight blade power cord    Electrical leads (non-refrigerated)    MISCELLANEOUS    ON end panel    No end panel    Painted (stock colors, specify RAL#)    Stainless steel    Painted (stock colors, specify RAL#)    Stainl	PANEL EXTERIOR	□ Laminated (non-premium) Confirm	□ Laminated (premium) Confirm pattern/grain direction
No end panel   Painted (stock colors, specify RAL#)   Stainless steel   Painted (stock colors, specify RAL#)   Painted (stock colors, specify RAL#)   Stainless steel   Painted (stock colors, specify RAL#)   Painted (stock colors,		pattern/grain direction	
DANEL RIGHT	BASE SUPPORT	□ Adjustable, locking casters	□ 6"H stainless steel legs
DOWER FRONT PANEL  □ Black □ Painted (stock colors, specify RAL#) □ Stainless steel □ Painted (stock colors, specify RAL#) □ Stainless steel □ Painted (stock colors, specify RAL#) □ Stainless steel □ Stainless steel □ Clear glass rear sliding doors □ Reflective glass rear sliding doors □ LED 3500K w/ frosted lens □ LED 3000K w/ frosted lens □ LED 4000K w/ frosted lens □ Straight blade power cord □ Electrical leads (non-refrigerated) □ 14.5" Base height extension □ Rear door lock □ Second year parts & labor warranty	END PANEL LEFT	□ Full end panel	□ No end panel
Stainless steel	END PANEL RIGHT	□ Full end panel	□ No end panel
DOWER REAR PANEL  Black  Painted (stock colors, specify RAL#)  Stainless steel  Clear glass rear sliding doors  Reflective glass rear sliding doors  LED 3500K w/ frosted lens  LED 4000K w/ frosted lens  ELECTRICAL CONNECT  6' Straight blade power cord  Electrical leads (non-refrigerated)  MISCELLANEOUS  Black  Painted (stock colors, specify RAL#)  Stainless steel  Clear glass rear sliding doors  LED 3000K w/ frosted lens  LED 4000K w/ frosted lens  ELECTRICAL CONNECT  6' Locking blade power cord  Electrical leads (non-refrigerated)  Rear door lock  Second year parts & labor warranty	LOWER FRONT PANEL	□ Black	□ Painted (stock colors, specify RAL#)
Stainless steel   Stainless steel   Clear glass rear sliding doors   Reflective glass rear sliding doors   LED 3500K w/ frosted lens   LED 4000K w/ frosted lens   Electrical leads (non-refrigerated)   Straight blade power cord   Electrical leads (non-refrigerated)   14.5" Base height extension   Rear door lock   Second year parts & labor warranty			□ Stainless steel
Solid back panel   Clear glass rear sliding doors   Reflective glass rear sliding doors   Reflective glass rear sliding doors   Reflective glass rear sliding doors   LED 3000K w/ frosted lens   LED 4000K w/ frosted lens   LE	LOWER REAR PANEL	□ Black	□ Painted (stock colors, specify RAL#)
Reflective glass rear sliding doors  LED 3500K w/ frosted lens LED 3000K w/ frosted lens LED 4000K w/ frosted lens			□ Stainless steel
LED 3500K w/ frosted lens  LED 3000K w/ frosted lens  LED 4000K w/ frosted lens  LED 4000K w/ frosted lens  Converted lens  Co	UPPER REAR	□ Solid back panel	□ Clear glass rear sliding doors
□ LED 4000K w/ frosted lens □ 6' Straight blade power cord □ 6' Locking blade power cord □ Electrical leads (non-refrigerated) □ 14.5" Base height extension □ Rear door lock □ Second year parts & labor warranty			□ Reflective glass rear sliding doors
□ 6' Straight blade power cord □ 6' Locking blade power cord □ Electrical leads (non-refrigerated) □ 14.5" Base height extension □ Rear door lock □ Second year parts & labor warranty	LIGHTS	□ LED 3500K w/ frosted lens	□ LED 3000K w/ frosted lens
□ Electrical leads (non-refrigerated)  ■ 14.5" Base height extension □ Rear door lock □ Second year parts & labor warranty			□ LED 4000K w/ frosted lens
MISCELLANEOUS  □¹ 14.5" Base height extension □ Rear door lock □ Second year parts & labor warranty	ELECTRICAL CONNECT	□ 6' Straight blade power cord	□ 6' Locking blade power cord
□ Rear door lock □ Second year parts & labor warranty			□ Electrical leads (non-refrigerated)
□ Second year parts & labor warranty	MISCELLANEOUS		□¹ 14.5" Base height extension
• •			
ACCESSORIES   □ Clear acrylic security cover, removable, locking			□ Second year parts & labor warranty
	ACCESSORIES		□ Clear acrylic security cover, removable, locking

Option Notes: 1 - Cannot be combined w/ 6"H legs

888 E. Porter Rd.



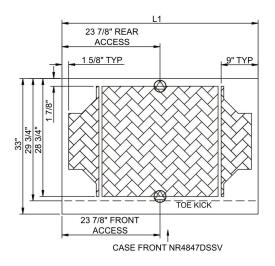
Intended Environment: Type I - Designed to operate in ambient conditions of 75°F with 55% relative humidity unless noted otherwise in system information below.

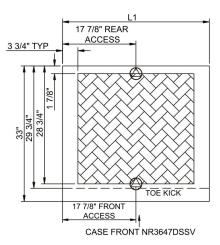
 Zone
 Intended Product To Be Displayed
 Warmest Avg Prod Temp ° F

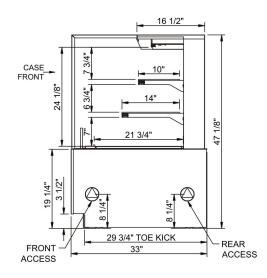
 1
 Packaged non-refrigerated products
 Ambient

PLAN VIEW

SIDE VIEW







## NOTE: ALL DIMENSIONS APPROXIMATE

ELECTRICAL JUNCTION BOX (SUPPLIED WITH 6" LEADS OR POWER CORD).

LOCATION OF DRAIN TUBE FOR REMOTE REF. ONLY (SUPPLIED WITH? 4" OR 11;" PVC TUBE).

REFRIGERATION LINE CONNECTION.

REMOTE FLOOR SINK & UTILITIES
ACCESS AREA.

SELF-CONTAINED CASE SERVICE ACCESS AREA.

DRY CASE SERVICE ACCESS AREA.

	Model Technical Specifications															
Model	L"	L1"	L2"	System	Circuit Volts		Phs	Freq	Amps	Watts	Wires	NEMA Plug	SST	Rack	Para. Rack BTUH	Est Wt
NR3647DSSV	N/A	35.75	.00	Ambient/Lights	Circuit #1	110-120	1	60	0.70	11	2+G	5-15P or L5-15P	N/A	N/A	N/A	600
NR4847DSSV	N/A	47.75	.00	Ambient/Lights	Circuit #1	110-120	1	60	0.70	17	2+G	5-15P or L5-15P	N/A	N/A	N/A	700

<sup>\*\*\*</sup> Does not include electric defrost on freezer models.

Regulatory Approvals:					
All Models	ETL Listed to UL 65				
	FTL Sanitation to NSF 2				



Important Notes:

- 1) ELECTRICAL NOTE: If GFCI is required, a GFCI breaker MUST be used in lieu of a GFCI receptacle
- 2) Glass warranty only applicable to first point of delivery.

**WARNING:** This product can expose you to chemicals, including Urethane (Ethyl Carbamate), which are known to the State of California to cause cancer and birth defects or other reproductive harm. For more information go to www.P65Warnings.ca.gov.

