

Model:	Item #:	Date:

oject:\_\_\_\_\_ Qty:\_\_\_

\_\_ Approved By:\_\_\_\_\_

## **Recessed Drainboards / Frozen Drink Stand**

**Royal Series Underbar** 



	Overall Length	(front-to-back)	
Model	A	B	Weight (lbs.)
KR24-RG12	12"	24"	30
KR24-RG18	18"	24"	35
KR24-RG24	24"	24"	40
KR29-RG12	12"	29"	40
KR29-RG18	18"	29"	45
KR29-RG24	24"	29"	50

## **Recessed Drainboard Specifications**

Perforated insert: 20 gauge stainless steel
■ Front Apron: 22 gauge stainless steel clad over 20
gauge galvanized steel

Materials

■ Backsplash: 20 gauge stainless steel

■ Sides: 18 gauge stainless steel

■ Back & Bottom: 20 gauge stainless steel

Plumbing ■ Drainboard: 1" IPS drain connection

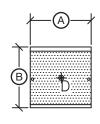
**Backsplash** ■ 6-1/2"H x 1-1/2"D

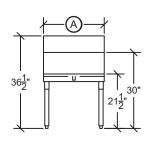
Legs

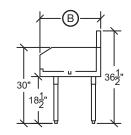
1-5/8" tubular 16 gauge stainless steel legs with grey plastic bullet foot

Shelf

Removable second tier shelf rests on top of first layer of glasses









Model	Overall Length	Depth (front-to-back)	Weight (lbs.)
KR29-18FD	18"	29"	78

## **Frozen Drink Stand Specifications**

■ Top: 20 gauge stainless steel

■ Backsplash: 20 gauge stainless steel

Sides: 18 gauge stainless steel

■ Back & Bottom: 20 gauge stainless steel

Depth (Front-To-Back) ■ 29" overall depth

Plumbing ■ 1" IPS drain connection

Working Height ■ 23" working height

**Backsplash** ■ 6-1/2"H x 1-1/2"D

Legs 

1-5/8" tubular 16 gauge stainless steel legs with grey plastic bullet foot

Low work surface to fit most machines

Features 

Drain in rear with lip on all sides to prevent spillage

Storage area below

