

HYPLUS PRESSURE BOILER

PRESSURELESS STEAMER & GAS BOILER MODEL HY-6SG-36

Steamer shall be a Groen HyPLUS™ Model HY-6SG-36 stainless steel twin cavity 6 pan pressureless steamer, with cabinet mounted 200,000 BTU gas steam boiler.

> steamer cavity shall have a powerful side mounted blower, which increases steam velocity and provides efficient steam distribution throughout cavity and between loaded pans.

> **CABINET BASE STEAM SOURCE: Unit** shall have a gas heated cabinet mounted pressure boiler to provide atmospheric steam to each chamber at a temperature of approximately 212°F. The 200,000 BTU generator delivers 3.7 boiler horsepower. Unit comes standard with electronic ignition.

PAN CAPACITY:

Pan Size/Type	Per cavity	Total
12 x 20 x 1"	6	12
12 x 20 x 2 1/2"	3	6
12 x 20 x 4"	2	4

INSTALLATION: Unit requires gas service via 1/2" NPT pipe or approved equivalent. Specify type of gas. Unit requires two 1/2" NPT cold water supply line; 1-1/4" NPT free venting drain; and 115 volt, single phase, 60 cycle 15 AMP electric service, 4 AMP maximum load.

STEAM SOURCE FOR ADJACENT **EQUIPMENT:** A 1/2" NPT power take-off valve shall be standard. To ensure proper performance, boiler must be properly sized to meet boiler horsepower requirements of steamer cavities AND additional equipment. Appropriate steam traps and piping must be professionally installed.

WATER SUPPLY REQUIREMENTS:

All water boiler systems are subject to contamination and failure due to mineral content found in most water supplies. To minimize service problems, a water treatment (softening) system is recommended when water quality is found to exceed limits stated below and in operator manual. Recommended MINIMUM water quality standards are: Total dissolved solids (TDS) content should not exceed 30 parts per million; and the water pH should be 7.0 to higher.

ORIGIN OF MANUFACTURE: Designed and manufactured in the United States.

ITEM NO:

QTY:

MODEL NO:

PROJECT NAME:

LOCATION:

AIA NO:

SIS NO:

CONSTRUCTION: Steamer cavities and cabinet base shall be all stainless steel construction. Steamer unit shall have a unitized body, with removable right side panel providing access to internal components. Steamer doors are all stainless steel with strong continuous hinge and are field reversible for left or right swing. Doors shall be insulated and provided with a one-piece, replaceable seal. Easy open handle and latch shall provide positive lock and seal when door is pushed or slammed shut. Hidden magnetic door switch cuts power to blower and steam flow to that cavity, when the door is opened. Pan support racks shall be polished stainless steel and removable for easy cleaning. Wide drip sink with condensate drain is positioned under cavity doors. 36" wide cabinet base shall have stainless steel frame with all stainless steel top deck, with removable front access panel, side and rear panels standard. Front and rear legs shall have adjustable bullet feet. Flanged feet are an available option.

FINISH: Cabinet exterior including doors shall be finished to a #3 uniform finish. Cavity interiors are polished stainless steel. Control panel face plates shall be smudge resistant polyester film, ensuring maximum ease in cleaning and maintaining a brilliant finish.

ASME CODE & UL LISTING: Cabinet mounted boiler shall be ASME Code constructed and National Board registered for operation up to 15 PSI. Gas pressure boiler to be AGA Design Certified. Steamer shall be UL listed.

SANITATION: Unit shall be designed and constructed to meet NSF and known health department and sanitation codes and be NSF listed.

CONTROLS: Steamer cavity controls shall be mounted on the front panel for easy replacement or repair and will include separate ON-OFF/60 minute timer control with constant steam setting, for each cavity. Electric boiler shall be provided with a power-ON switch, RESET light, start switch, low water sensor, pop safety valve, water level sight glass and outside cabinet mounted pressure gauge.

PERFORMANCE FEATURES: Unit will shut off if water level is low or unit builds too much pressure. When power switch is turned "off," the boiler automatically drains to reduce sediment build-up, after water has cooled to 170°F. Each

6-Pan capacity stainless steal pressureless steamer, with gas pressure boiler in cabinet base. (model HY-6SG-36 shown)







OPTIONS/ACCESSORIES:

- ☐ Flanged mounting feet
 - Single water connection

HyPerSteam 160178 RevC Revised 01/17



14 3/8 (365)

4 30 5/8 (778)

21 3/16 (538)

Я

П

18 3/16

4

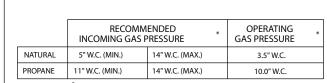






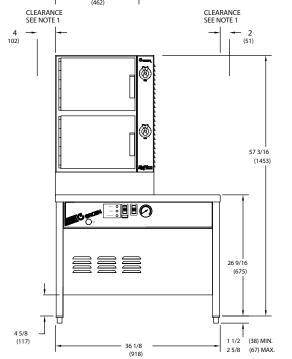


P/N 121511 REV E



INCHES WATER COLUMN

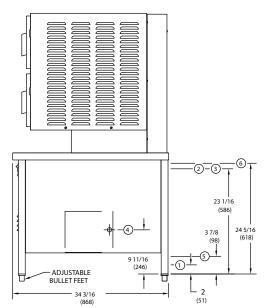
INPUT RATE (BTU/HR.): 200,000 OUTPUT RATE (BTU/HR.): 120,000 **BOILER HORSEPOWER: 3.7**



CONDENSATE DRAIN VENT

6

(152)



SERVICE CONNECTIONS:

- 1 DRAIN CONNECTION: 1-1/4" NPT (INCLUDES AUTOMATIC & MANUAL BOILER, STEAMERS, & CONDENSATE SPRAY)
- TWO COLD WATER SUPPLIES: 1/2" NPT (FOR BOILER & CONDENSATE SPRAY)
- 3 ELECTRICAL CONNECTION: 7/8" DIA. HOLE (REF. 1/2" CONDUIT KNOCK-OUT)
- 4 GAS CONNECTION: 1/2" NPT
- (5) STEAM POWER TAKE-OFF: 1/2" NPT

NOTES:

1. MINIMUM CLEARANCE FROM COMBUSTIBLE MATERIALS RIGHT SIDE 2" (51) LEFT SIDE 4" (102) REAR 6" (152)

2. DIMENSIONS IN BRACKETS () ARE MILLIMETERS.

