A family company manufacturing in the USA

## www.glastender.com



Optional footoperated faucet FOF-B

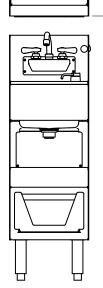
24"

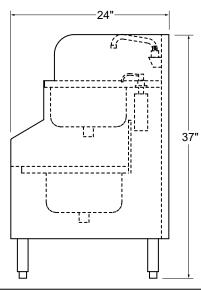




Intertek

4004503 Conforms to ANSI/NSF STD 2





⚠WARNING: The plastic wet waste strainer included with this product can expose you to chemicals including Bisphenol A (BPA), which is known to the State of California to cause birth defects or other reproductive harm. For more information, go to www.P65Warnings.ca.gov. Warning applies to State of California only.

# Fusion Sink

by Glastender

Patented. For more information visit: https://www.glastender.com/patents

FS12

## Standard Features

- Combination hand sink and wet waste sink
- Manufactured with total welded construction to meet NSF standards
- All stainless steel construction
- One-piece seamless top and backsplash featuring 1/4" radius corners for easy cleaning
- Two 9-1/4" by 11-1/2" by 6" deep sink bowls
- Upper hand sink includes backsplash-mounted hot and cold water faucet
- Unique backsplash faucet mounting plate provides easy access to faucet after the unit is plumbed
- Lower wet waste sink include a lift-out perforated plastic strainer
- Upper hand sink drains into lower wet waste sink to melt ice
- Left and right side splashes
- Soap dispenser is easy refilled from above
- Front-flush C-fold paper towel dispenser
- Adjustable stainless steel bullet feet
- Available with a foot-operated faucet. Specify accessory number FOF-B.



All faucets are NSF/ANSI 61, Annex G low lead compliant

# Specifications

## Drain

- 1-1/2" I.P.S. Threaded drain will fit Dearborn part #8033 slipnut and part #W-573P washer.
- Only the lower wet waste sink drain is plumbed Faucet
- Backsplash mounted on 4" centers, accepts 3/8" sink leads, hot and cold water connections required
- Optional foot-operated faucet: single hole, (2) 1/2" NPT female inlets and (1) 1/2" NPT female outlet
- NSF/ANSI 61, 372 low lead compliant

## Sink Bowl Dimensions

• 9-1/4" by 11-1/2" by 6" deep

#### Legs

- 1-5/8" diameter, 16 gauge stainless steel
- Stainless steel bullet feet

### Materials

- 20 gauge stainless steel parts include: all components unless otherwise noted
- 18 gauge stainless steel parts include: towel holder
- 16 gauge stainless steel parts include: faucet bracket
- 14 gauge stainless steel parts include: sides, and towel holder front

To view underbar installation instructions, please visit: https://www.glastender.com/PDF/F-750-165\_Underbar\_Installation\_Instructions.pdf To view cleaning and care instructions, please visit: https://www.glastender.com/PDF/F-423-011 ss clean care.pdf

Glastender, Inc. • 5400 N Michigan Rd • Saginaw, MI • 48604-9780
989.752.4275 • 800.748.0423 • Fax 989.752.4444
www.glastender.com

Specifications subject to change without notice. For current specifications please visit our website.

Approval/Notes:



5400 North Michigan Road • Saginaw, MI 48604-9780 • 800.748.0423 • 989.752.4275 • Fax: 989.752.4444 • www.glastender.com

**Date:** January 20, 2020

**To:** All Interested Parties

From: Ed Cunningham, Engineering Manager

989-752-4275 x139 or ecunningham@glastender.com

**Re:** The FS12 meets or exceeds NSF 2, IPC, and UPC requirements.

# M E M O

## **Executive Summary**

The Glastender FS12 Fusion Sink is a single plumbing fixture incorporating the functions of a hand wash sink and wet waste dump sink. The FS12 meets NSF 2 and International Plumbing Code (IPC) / Uniform Plumbing Code (UPC) requirements.

## **NSF Standard 2 Compliance**

FS12 sink bowls are type 304 stainless steel with fully radiused interiors and are seamlessly welded to the work surfaces, conforming to NSF 2, 5.39.8 food zone requirements. The hand sink backsplash extends 8" above the work surface and the sink bowl is 11.6" x 9.3" x 6" deep, meeting NSF 2, 5.39.8 dimensional requirements. All other exposed surfaces are type 201 stainless steel with seams closed and sealed, meeting splash zone requirements. The distance between the outlet of the faucet spout and the flood level of the hand sink bowl is greater than 1", meeting NSF 2, 5.56.4 backflow prevention requirements. The wet waste dump sink has a readily removable strainer per NSF 2, 5.40.2. NSF 2 also requires water and waste piping and connections comply with the IPC and/or UPC.

### **Plumbing Code Compliance**

For waste plumbing, both IPC and UPC provide two connection methods to the sanitary drainage system. The standard method is directly connected through a trap. The second method of connection is an indirect waste, which is prescribed when a higher level of protection against backflow, flooding, fouling, contamination and stoppage of the drain is required. The components of the FS12 plumbing fixture, a hand sink and wet waste dump sink, are not explicitly required to have the added protection of an indirect waste connection (reference UPC and IPC chapter 8), however, UPC 801.4 does specify that sinks in a bar area that cannot be vented shall discharge through an air gap or air break. The waste outlet of the hand sink section is above the flood level of the wet waste dump sink by greater than two times the 1-1/2" drain diameter, meeting air gap requirements. The drain of the wet waste dump sink can be connected directly through a vented trap or indirectly to a waste receptor through an air gap. Neither IPC or UPC prohibit gray water from the hand sink section from draining into, and through, the wet waste dump sink section.

[See figures on next page]









Figure 1 - NSF zone definitions for FS12

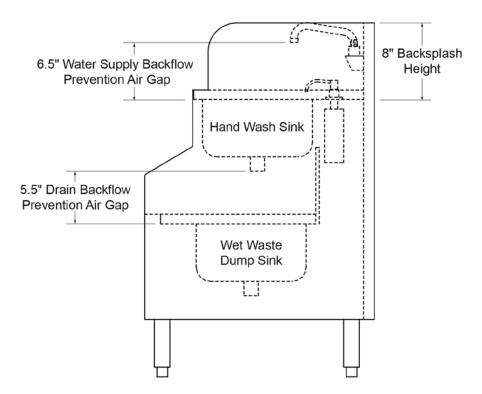


Figure 2 - FS12 side view with compliance features dimensioned

Expect more

more flexibility
more features