

Profit from the Eagle Advantage®

Specification Sheet

Short Form Specifications

Eagle Spec-Master® SFN Series Sink, model Sink bowls, drainboards, and backsplash constructed of 14/304 stainless steel. Sinks bowls have %" radius interior corners, and 14" water level. Drainboards, when required, are integrally welded. Faucet holes punched on 8" centers. Unit furnished with 1½" IPS basket-type drains. 1½" 0.D. tubular stainless steel legs, with stainless steel gussets, stainless steel crossbracing, and adjustable stainless steel bullet feet.



two compartment sink



three compartment sink with single drainboard

Options / Accessories

- ☐ Lever waste ☐ Lever waste with overflow
- □ Faucets
- ☐ Polyboard sink covers
- ☐ Stainless steel sink covers
- ☐ Twist brackets
- ☐ Twist brackets with overflow

EAGLE GROUP

100 Industrial Boulevard, Clayton, DE 19938-8903 USA Phone: 302-653-3000 • Fax: 302-653-2065

www.eaglegrp.com

Foodservice Division: Phone 800-441-8440 MHC/Retail Display Divisions: Phone 800-637-5100

or custom co	onfiguration	or fabrication	needs,	contact	our S	pecFAB®	Division.	
hone: 302-653	3-3000 • Fax	: 302-653-3091	• e-ma	il: specfa	h@ead	learp.com		

Spec-Master® SFN Series Sinks

MODELS:

- □ SFN2832-2-14/3 ☐ SFN3052-3-18R-14/3 ☐ SFN2832-2-18L-14/3 ☐ SFN3052-3-18-14/3
- ☐ SFN2832-2-18R-14/3
- □ SFN2832-2-18-14/3
- ☐ SFN3052-3-14/3 ☐ SFN3052-3-18L-14/3
- ☐ SFN3242-3-14/3
- ☐ SFN3242-3-18L-14/3
- ☐ SFN3242-3-18R-14/3 □ SFN3242-3-18-14/3

aoT

- Drainboards, backsplash and rolled rims are 14 gauge type 304 stainless steel.
- Drainboards, when provided, are integrally welded.
- All rolled edges are high-lighted for enhanced appearance.
- Faucet holes are 11/8" (29mm) punched on 8" (203mm) centers.

Base

- Legs: 1%" (41mm)-diameter stainless steel tubing with stainless steel gussets and fully adjustable stainless steel bullet feet.
- Leg locations fall directly under sink bowls, providing increased stability and maximum weight support.
- Leg gussets welded to a die-cut heavy-gauge stainless steel reinforcing corner plate.
- Legs are crossbraced front-to-back.

Bowls

- Sink compartments are coved on a full \%" (41mm) radius and constructed using state-of-the-art seamless welding techniques.
- 14 gauge type 430 stainless steel.
- 14" (356mm) water level, 17" (432mm) flood level.
- Basket-type waste drains are 1½" (38mm) IPS and included.

Design & Construction Features

- Entire assembly is fuse-welded and planished, providing a one-piece seamless sink unit.
- Welded areas are high-speed belt blended to match adjacent surfaces with continuity of satin finish.
- · All outside corners of assembly are bull-nosed to provide safe, clean edges.
- Water supply is ½" (13mm) IPS for hot and cold lines.



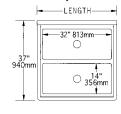


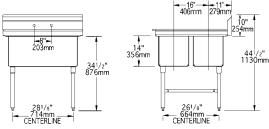
EG20.38 Rev. 06/09



Item No.: .	
Project No.: .	
S.I.S. No.: .	

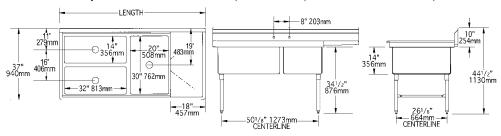
Sinks with Two Compartments — Two 14" x 32" (356 x 813mm) bowls.





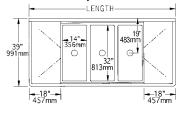
	DRAINBOARD				OVE	RALL				
		length		width		length		weight		
model #	quantity	location	in.	mm	in.	mm	in.	mm	lbs.	kg
SFN2832-2-14/3	0	-		-	37″	902	37″	902	155	70.3
SFN2832-2-18L-14/3	1	left end	18″	457	37″	902	53½"	1359	175	79.3
SFN2832-2-18R-14/3	1	right end	18″	457	37″	902	53½"	1359	175	79.3
SFN2832-2-18-14/3	2	both ends	18″	457	37″	902	70½″	1791	200	90.7

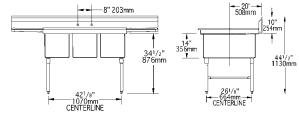
Sinks with Three Compartments — Two 14" x 32" (356 x 813mm) bowls and one 20" x 30" (508 x 762mm) bowl.



	DRAINBOARD				OVERALL DIMENSIONS					
		length		width		length		weight		
model #	quantity	location	in.	mm	in.	mm	in.	mm	lbs.	kg
SFN3052-3-14/3	0	-		-	37″	902	59″	1499	164	74.4
SFN3052-3-18L-14/3	1	left end	18″	457	37″	902	75½"	1918	192	87.1
SFN3052-3-18R-14/3	1	right end	18″	457	37″	902	75½"	1918	192	87.1
SFN3052-3-18-14/3	2	both ends	18″	457	37″	902	92″	2337	210	95.3

Sinks with Three Compartments — Three 32"x 14" (813 x 356mm) bowls.





	DRAINBOARD			OVE	RALL					
			length		width		length		weight	
model #	quantity	location	in.	mm	in.	mm	in.	mm	lbs.	kg
SFN3242-3-14/3	0	-		-	39″	991	51″	1265	160	72.6
SFN3242-3-18L-14/3	1	left end	18″	457	39″	991	67½"	1715	175	79.4
SFN3242-3-18R-14/3	1	right end	18″	457	39″	991	67½"	1715	175	79.4
SFN3242-3-18-14/3	2	both ends	18″	457	39″	991	84"	2134	200	90.7

EAGLE GROUP

100 Industrial Boulevard, Clayton, DE 19938-8903 USA

Phone: 302-653-3000 • Fax: 302-653-2065

www.eaglegrp.com

Foodservice Division: Phone 800-441-8440 MHC/Retail Display Divisions: Phone 800-637-5100

Phone 800-637-5100

Printed in U.S.A.
©2009 by Eagle Group

Rev. 06/09