## DESIGNER LINE WARMER

Model: DL3WE-HD



# 3-Section Extra-Wide Reach-In Warmer with Half Doors

DL3WE-HD - Stainless steel front, aluminum end panels and interior

DL3WE-SA-HD - Stainless steel exterior, aluminum interior

DL3WE-SS-HD - Stainless steel exterior and interior




#### **Options and Accessories**

(upcharge and lead times may apply)

(-1 3	
Stainless steel case back	Glass doors
Add'l chrome-plated steel shelves	Pass-Thru
Stainless steel shelves	Special electrical req. (consult factory)
Rehinging of doors (consult factory)	Correctional Facility Options
Pan slide assemblies	One way security screws
Casters	Locking hasp (lock not included)
Custom laminates	Stainless steel mesh cover
Full doors	Coverless hinges

Consult factory for other model configurations, options and accessories.



Item No: Quantity:

AIA #: SIS #:

#### **Standard Model Features**

#### **HEATING SYSTEM**

Self contained, performance-rated heating system

90°F to 180°F temperture range

Top mounted heating plenum "plug" w/circulating fan

Unique air flow distribution ducts

#### **CABINET ARCHITECTURE**

3" non-CFC polyurethane foam insulation
Smooth, polished chrome workflow door handles
Cam action, lift off hinges
Self-closing doors
Magnetic snap-in door gaskets
Cylinder lock in each door
(9) heavy-duty, chrome-plated steel shelves
Adjustable 6" stainless steel legs

#### **MODEL FEATURES**

Automatic interior lighting
Electronic controller w/digital display & hi-low alarm
Stainless steel strip heaters located in base of interior



**Toll-Free: 800-523-7138** Phone: 215-244-1400 Fax: 215-244-9579

539 Dunksferry Road Bensalem, PA 19020 www.continentalrefrigerator.com

APPROVAL:

### **Model Specifications**

DIMENSIONAL DATA	
Net Capacity (cu. ft.)	75 (2124 cu I)
Width, Overall (in.)	85 1/2 (2172 mm)
Depth, Overall (in.) (incl. handles)	35 3/8 (899 mm)
Depth (in.) (less doors)	32 (813 mm)
Depth (in.) (doors open 90°)	58 (1473 mm)
Clear Door Width (in.)	21 7/8 (556 mm)
Clear Half Door Height (in.)	27 1/2 (699 mm)
Height, Overall (in.) (incl. 6" legs)	83 1/4 (2115 mm)
No. of Doors	6
No. of Shelves	9
Shelf Area (sq. ft.)	66.7 (6.2 sq m)
Tray Slide Capacity (per top sections)	9
Tray Slide Capacity (per bottom sections)	6

#### **ELECTRICAL DATA**

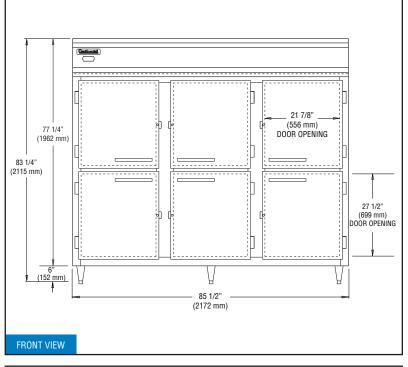
Voltage	208-230/60/1
Feed Wires (incl. ground)	3
Total Amps (int'l)	13.9 (13.9)
Total Wattage @ 208-230 volts	3000
10 ft. Cord/Plug (int'l)	No (No)

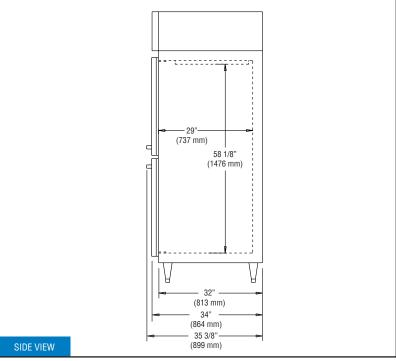
#### **SHIPPING DATA**

Height - Crated (in.)	85 1/2 (2172 mm)
Width - Crated (in.)	90 (2286 mm)
Depth - Crated (in.)	42 (1067 mm)
Volume - Crated (cu. ft.)	187 (5295 cu I)
Weight Std - Crated (lbs.)	710 (322 kg)
Weight SS - Crated (lbs.)	745 (338 kg)

Figures in parentheses reflect metric equivalents rounded to the nearest whole unit.

#### **Model Plan Views**





**IMPORTANT NOTE**: If the cabinet is located directly against a wall and/or under a low ceiling, a minimum clearance of 12" is required on top and 3" on sides and rear.



**Toll-Free: 800-523-7138** Phone: 215-244-1400 Fax: 215-244-9579

539 Dunksferry Road Bensalem, PA 19020 www.continentalrefrigerator.com

Due to our continued efforts in developing innovative products, specifications subject to change without notice.







© Copyright 2019. Continental Refrigerator. A Division of National Refrigeration & Air Conditioning Products, Inc.