DESIGNER LINE WARMER

Model: DL2WE-PT



2-Section Extra-Wide Pass-Thru Warmer

DL2WE-PT - Stainless steel front, aluminum end panels and interior DL2WE-SA-PT - Stainless steel exterior, aluminum interior DL2WE-SS-PT - Stainless steel exterior and interior



Options and Accessories

(upcharge and lead times may apply)		
Stainless steel case back	Glass doors	
Add'l chrome-plated steel shelves	Special electrical req. (consult factory)	
Stainless steel shelves	Correctional Facility Options	
Rehinging of doors (consult factory)	One way security screws	
Pan slide assemblies	• Locking hasp (lock not included)	
Casters	Stainless steel mesh cover	
Custom laminates	Coverless hinges	
Half doors	-	

Consult factory for other model configurations, options and accessories.



Toll-Free: 800-523-7138 Phone: 215-244-1400 Fax: 215-244-9579

539 Dunksferry Road Bensalem, PA 19020 www.continentalrefrigerator.com

Project Name:		
Model Specified:		
Location:		
Item No:	Quantity:	
AIA #:	SIS #:	

Standard Model Features

HEATING SYSTEM

Self contained, performance-rated heating system 90°F to 180°F temperture range Top mounted heating plenum "plug" w/circulating fan Unique air flow distribution ducts

CABINET ARCHITECTURE

3" non-CFC polyurethane foam insulation
Smooth, polished chrome workflow door handles
Cam action, lift off hinges
Self-closing doors
Magnetic snap-in door gaskets
Cylinder lock in each door
(6) heavy-duty, chrome-plated steel shelves
Adjustable 6" stainless steel legs

MODEL FEATURES

Automatic interior lighting Electronic controller w/digital display & hi-low alarm Stainless steel strip heaters located in base of interior

APPROVAL:

Model Specifications

Model Plan Views



Net Capacity (cu. ft.)	52 (1472 cu l)
Width, Overall (in.)	57 (1448 mm)
Depth, Overall (in.) (incl. handles)	38 3/4 (984 mm)
Depth (in.) (less doors)	32 (813 mm)
Depth (in.) (doors open 90°)	84 (2134 mm)
Clear Door Width (in.)	21 7/8 (556 mm)
Clear Door Height (in.)	58 5/8 (1489 mm)
Height, Overall (in.) (incl. 6" legs)	83 1/4 (2115 mm)
No. of Doors	4
No. of Shelves	6
Shelf Area (sq. ft.)	44.5 (4.1 sq m)
Tray Slide Capacity (per section)	19

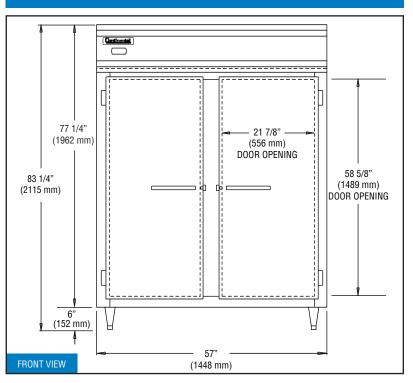
ELECTRICAL DATA

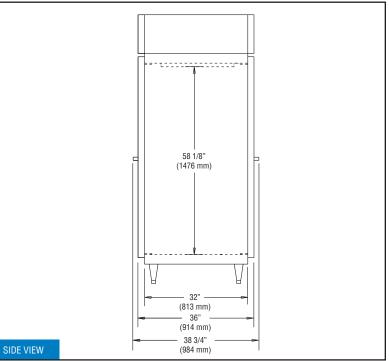
Voltage	208-230/60/1
Feed Wires (incl. ground)	3
Total Amps (int'l)	10.6 (10.6)
Total Wattage @ 208-230 volts	2250
10 ft. Cord/Plug (int'l)	No (No)

SHIPPING DATA

Height - Crated (in.)	85 1/2 (2172 mm)
Width - Crated (in.)	64 (1626 mm)
Depth - Crated (in.)	42 (1067 mm)
Volume - Crated (cu. ft.)	133 (3766 cu l)
Weight Std - Crated (lbs.)	590 (268 kg)
Weight SS - Crated (lbs.)	620 (281 kg)

Figures in parentheses reflect metric equivalents rounded to the nearest whole unit.







Toll-Free: 800-523-7138 Phone: 215-244-1400 Fax: 215-244-9579


539 Dunksferry Road Bensalem, PA 19020 www.continentalrefrigerator.com

MADE IN THE U.S.A.

Due to our continued efforts in developing innovative products, specifications subject to change without notice.



Intertek



© Copyright 2019. Continental Refrigerator. A Division of National Refrigeration & Air Conditioning Products, Inc. **IMPORTANT NOTE:** If the cabinet is located directly against a wall and/or under a low ceiling, a <u>minimum</u> clearance of 12" is required on top and 3" on sides and rear.