REACH-IN REFRIGERATOR

Model: 2RN

Natural Refrigerant R-290 Model

2-Section Reach-In Refrigerator



ENERGY STAR® Qualified Commercial Refrigerator

2RN - Stainless steel front, aluminum end panels and interior
2RNSA - Stainless steel exterior, aluminum interior
2RNSS - Stainless steel exterior and interior



Options and Accessories

| (upcharge and lead times may apply) | | |
|--------------------------------------|---|--|
| Stainless steel case back | Half doors | |
| Add'l epoxy-coated steel shelves | Shallow depth | |
| Chrome or stainless steel shelves | Hinged glass doors | |
| Heavy-duty pilaster strips | Special electrical req. (consult factory) | |
| Rehinging of doors (consult factory) | Correctional Facility Options | |
| Pan slide assemblies | One way security screws | |
| Wine rack | • Locking hasp (lock not included) | |
| Adjustable legs | Stainless steel mesh cover | |
| Custom laminates | Coverless hinges | |
| | | |

Consult factory for other model configurations, options and accessories.



Toll-Free: 800-523-7138 Phone: 215-244-1400 Fax: 215-244-9579

539 Dunksferry Road Bensalem, PA 19020 www.continentalrefrigerator.com

| Project Name: | |
|------------------|-----------|
| Model Specified: | |
| Location: | |
| Item No: | Quantity: |
| AIA #: | SIS #: |

Standard Model Features

REFRIGERATION SYSTEM

Self contained, performance-rated refrigeration system Natural, environmentally-safe, high-efficiency R-290 refrigerant¹ Automatic, electric condensate evaporator Expansion valve system

CABINET ARCHITECTURE

3" non-CFC polyurethane foam insulation Smooth, polished chrome workflow door handle Cam action, lift off hinges Self-closing doors Magnetic snap-in door gaskets Cylinder lock in each door Heavy-duty, epoxy-coated steel shelves 5" casters

MODEL FEATURES

LED interior lighting Electronic controller w/digital display & hi-low alarm

¹ R-290 refrigerant meets all federal and state regulatory requirements.

APPROVAL:

Model Specifications

Model Plan Views

| DIMENSIONAL DATA | |
|--|------------------|
| Net Capacity (cu. ft.) | 48 (1359 cu l) |
| Width, Overall (in.) | 52 (1321 mm) |
| Depth, Overall (in.) (incl. handles) | 35 3/8 (899 mm) |
| Depth (in.) (less doors) | 32 (813 mm) |
| Depth (in.) (doors open 90°) | 55 1/2 (1410 mm) |
| Clear Door Width (in.) | 19 3/8 (492 mm) |
| Clear Door Height (in.) | 58 5/8 (1489 mm) |
| Height, Overall (in.) (incl. 5" casters) | 82 1/4 (2089 mm) |
| No. of Doors | 2 |
| No. of Shelves | 6 |
| Shelf Area (sq. ft.) | 40.8 (3.8 sq m) |
| Tray Slide Capacity (per section) | 24 |
| REERIGERANT DATA | |

REFRIGERANT DATA

| Condensing Unit Size (H.P.) | 1/3+ |
|-----------------------------|------|
| Capacity (BTU/Hr)* | 2560 |

ELECTRICAL DATA


| Voltage (int'l) | 115/60/1 (220/50/1) |
|-------------------------------------|---------------------|
| Feed Wires (incl. ground) | 3 |
| Total Amps (int'l) | 6.9 (4.9) |
| 10 ft. Cord/Plug [attached] (int'l) | Yes (No) |

SHIPPING DATA

| Height - Crated (in.) | 85 1/2 (2172 mm) |
|----------------------------|------------------|
| Width - Crated (in.) | 64 (1626 mm) |
| Depth - Crated (in.) | 42 (1067 mm) |
| Volume - Crated (cu. ft.) | 133 (3766 cu l) |
| Weight Std - Crated (lbs.) | 433 (196 kg) |
| Weight SS - Crated (lbs.) | 455 (206 kg) |

* Rating @ +25°F evaporator, 90°F ambient

Figures in parentheses reflect metric equivalents rounded to the nearest whole unit.





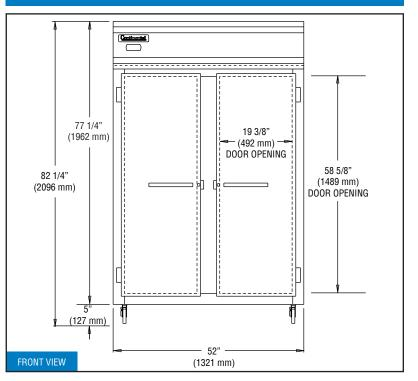
Toll-Free: 800-523-7138 Phone: 215-244-1400 Fax: 215-244-9579

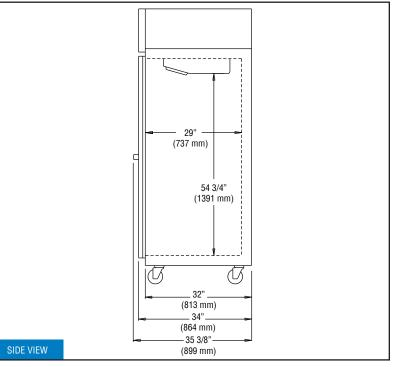
539 Dunksferry Road Bensalem, PA 19020 www.continentalrefrigerator.com

Due to our continued efforts in developing innovative products, specifications subject to change without notice.









IMPORTANT NOTE: If the cabinet is located directly against a wall and/or under a low ceiling, a <u>minimum</u> clearance of 12" is required on top and 3" on sides and rear.

© Copyright 2019. Continental Refrigerator. A Division of National Refrigeration & Air Conditioning Products, Inc.