REACH-IN REFRIGERATOR

Model: 1RESNHD

Natural Refrigerant R-290 Model

1-Section Extra-Wide Reach-In Refrigerator with Half Doors Shallow Depth

1RESNHD - Stainless steel front, aluminum end panels and interior **1RESNSAHD** - Stainless steel exterior, aluminum interior **1RESNSSHD** - Stainless steel exterior and interior



Options and Accessories

| (upcharge and lead times may apply) | | |
|--------------------------------------|---|--|
| Stainless steel case back | Full door | |
| Add'I epoxy-coated steel shelves | Shallow depth | |
| Chrome or stainless steel shelves | Hinged glass doors | |
| Heavy-duty pilaster strips | Special electrical req. (consult factory) | |
| Rehinging of doors (consult factory) | Correctional Facility Options | |
| Pan slide assemblies | One way security screws | |
| Wine rack | • Locking hasp (lock not included) | |
| Adjustable legs | Stainless steel mesh cover | |
| Custom laminates | Coverless hinges | |
| | | |

Consult factory for other model configurations, options and accessories.



Toll-Free: 800-523-7138 Phone: 215-244-1400 Fax: 215-244-9579

539 Dunksferry Road Bensalem, PA 19020 www.continentalrefrigerator.com

| Project Name: | |
|------------------|-----------|
| | |
| Model Specified: | |
| | |
| Location: | |
| | |
| Item No: | Quantity: |
| | |
| AIA #: | SIS #: |

Standard Model Features

REFRIGERATION SYSTEM

Self contained, performance-rated refrigeration system Natural, environmentally-safe, high-efficiency R-290 refrigerant¹ Automatic, electric condensate evaporator Expansion valve system

CABINET ARCHITECTURE

3" non-CFC polyurethane foam insulation Smooth, polished chrome workflow door handles Cam action, lift off hinges Self-closing doors Magnetic snap-in door gaskets Cylinder lock in each door Heavy-duty, epoxy-coated steel shelves 5" casters

MODEL FEATURES

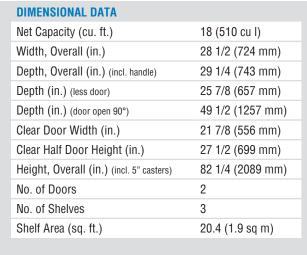
LED interior lighting Electronic controller w/digital display & hi-low alarm

¹ R-290 refrigerant meets all federal and state regulatory requirements.

APPROVAL:

Model Specifications

Model Plan Views



REFRIGERANT DATA

| Condensing Unit Size (H.P.) | 1/4+ |
|-----------------------------|------|
| Capacity (BTU/Hr)* | 1940 |

ELECTRICAL DATA

| Voltage (int'l) | 115/60/1 (220/50/1) |
|-------------------------------------|---------------------|
| Feed Wires (incl. ground) | 3 |
| Total Amps (int'l) | 5.2 (3.5) |
| 10 ft. Cord/Plug [attached] (int'l) | Yes (No) |

SHIPPING DATA

| Height - Crated (in.) | 85 1/2 (2172 mm) |
|----------------------------|------------------|
| Width - Crated (in.) | 31 5/8 (803 mm) |
| Depth - Crated (in.) | 42 (1067 mm) |
| Volume - Crated (cu. ft.) | 65 (1841 cu l) |
| Weight Std - Crated (lbs.) | 310 (141 kg) |
| Weight SS - Crated (lbs.) | 325 (147 kg) |

* Rating @ +25°F evaporator, 90°F ambient

Figures in parentheses reflect metric equivalents rounded to the nearest whole unit.

Refrigerator



Toll-Free: 800-523-7138 Phone: 215-244-1400 Fax: 215-244-9579

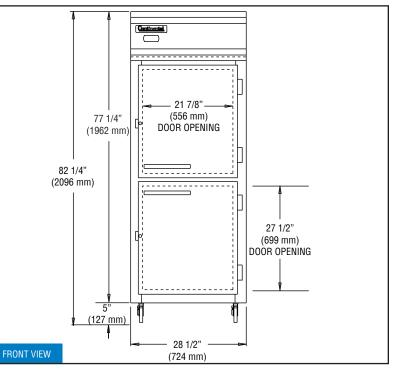
539 Dunksferry Road Bensalem, PA 19020 www.continentalrefrigerator.com

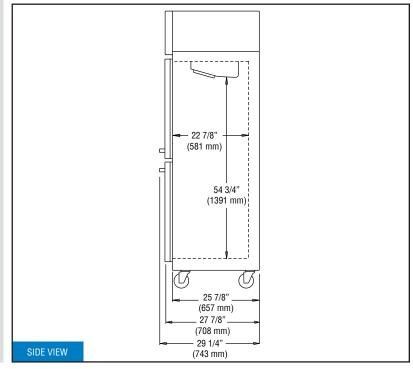
Due to our continued efforts in developing innovative products, specifications subject to change without notice.





MADE IN THE U.S.A.





IMPORTANT NOTE: If the cabinet is located directly against a wall and/or under a low ceiling, a <u>minimum</u> clearance of 12" is required on top and 3" on sides and rear.

© Copyright 2019. Continental Refrigerator. A Division of National Refrigeration & Air Conditioning Products, Inc.