REACH-IN REFRIGERATOR

Model: 3RESNHD

Natural Refrigerant R-290 Model

3-Section Extra-Wide Reach-In Refrigerator with Half Doors Shallow Depth

3RESNHD - Stainless steel front, aluminum end panels and interior **3RESNSAHD** - Stainless steel exterior, aluminum interior **3RESNSSHD** - Stainless steel exterior and interior



Options and Accessories

(upcharge and lead times may apply)		
Stainless steel case back	Special electrical req. (consult factory)	
Add'l epoxy-coated steel shelves	Correctional Facility Options	
Chrome or stainless steel shelves	One way security screws	
Rehinging of doors (consult factory)	• Locking hasp (lock not included)	
Wine rack	Stainless steel mesh cover	
Adjustable legs	Coverless hinges	
Custom laminates		

Consult factory for other model configurations, options and accessories.

Consult factory for other model configurations, options and accessories.



Toll-Free: 800-523-7138 Phone: 215-244-1400 Fax: 215-244-9579

539 Dunksferry Road Bensalem, PA 19020 www.continentalrefrigerator.com

Project Name:	
Model Specified:	
Location:	
Item No:	Quantity:
AIA #:	SIS #:

Standard Model Features

REFRIGERATION SYSTEM

Self contained, performance-rated refrigeration system
Natural, environmentally-safe,
high-efficiency R-290 refrigerant¹
Automatic, electric condensate evaporator
Expansion valve system

CABINET ARCHITECTURE

3" non-CFC polyurethane foam insulation
Smooth, polished chrome workflow door handles
Cam action, lift off hinges
Self-closing doors
Magnetic snap-in door gaskets
Cylinder lock in each door
Heavy-duty, epoxy-coated steel shelves
5" casters

MODEL FEATURES

LED interior lighting Electronic controller w/digital display & hi-low alarm

¹ R-290 refrigerant meets all federal and state regulatory requirements.

APPROVAL:

Model Specifications

DIMENSIONAL DATA 63 (1784 cu l) Net Capacity (cu. ft.) Width, Overall (in.) 85 1/2 (2172 mm) Depth, Overall (in.) (incl. handles) 29 1/4 (743 mm) Depth (in.) (less doors) 25 7/8 (657 mm) Depth (in.) (doors open 90°) 51 1/8 (1299 mm) Clear Door Width (in.) 21 7/8 (556 mm) Clear Half Door Height (in.) 27 1/2 (699 mm) Height, Overall (in.) (incl. 5" casters) 82 1/4 (2089 mm) No. of Doors 6 9 No. of Shelves Shelf Area (sq. ft.) 61.2 (5.7 sq m)

REFRIGERANT DATA

Condensing Unit Size (H.P.)	1/2
Capacity (BTU/Hr)*	4010

ELECTRICAL DATA

Voltage (int'l)	115/60/1 (220/50/1)
Feed Wires (incl. ground)	3
Total Amps (int'l)	8.5 (5.3)
10 ft. Cord/Plug [attached] (int'l)	Yes (No)


SHIPPING DATA

Height - Crated (in.)	85 1/2 (2172 mm)
Width - Crated (in.)	90 (2286 mm)
Depth - Crated (in.)	42 (1067 mm)
Volume - Crated (cu. ft.)	181 (5125 cu l)
Weight Std - Crated (lbs.)	725 (329 kg)
Weight SS - Crated (lbs.)	760 (345 kg)

* Rating @ +25°F evaporator, 90°F ambient

Figures in parentheses reflect metric equivalents rounded to the nearest whole unit.

Refrigerator



Toll-Free: 800-523-7138 Phone: 215-244-1400 Fax: 215-244-9579

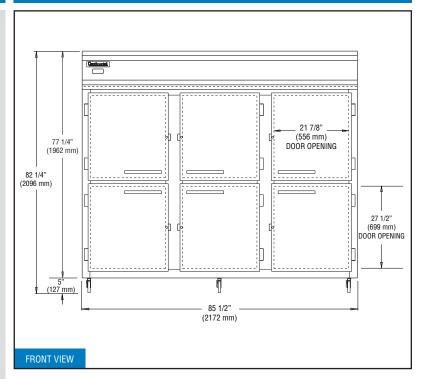
539 Dunksferry Road Bensalem, PA 19020 www.continentalrefrigerator.com

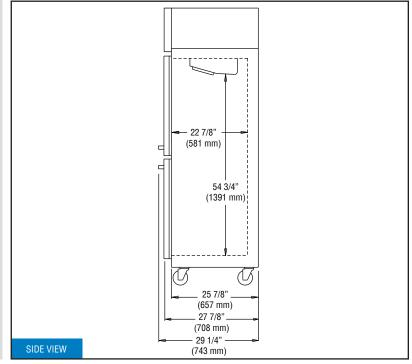
Due to our continued efforts in developing innovative products, specifications subject to change without notice.





Model Plan Views





IMPORTANT NOTE: If the cabinet is located directly against a wall and/or under a low ceiling, a <u>minimum</u> clearance of 12" is required on top and 3" on sides and rear.

Copyright 2019. Continental Refrigerator. A Division of National Refrigeration & Air Conditioning Products, Inc.