DESIGNER LINE SANDWICH UNIT



Model: D60N18M Natural Refrigerant R-290 Model

60" Mighty Top Sandwich Unit Refrigerator with Solid Door - 18 Pans

Stainless steel front, top and end panels and interior.



Options and Accessories

(upcharge and lead times may apply)		
Casters		
Rear-mounted cutting board		
Composite cutting board		
Flat insulated night cover		
Vision panel lid		
Modified pan openings		
e		

Consult factory for other model configurations, options and accessories.

Project Name:	
Model Specified:	
Location:	
Item No:	Quantity:
AIA #:	SIS #:

Standard Model Features

REFRIGERATION SYSTEM

Performance-rated refrigeration system
Natural, environmentally-safe, high-efficiency R-290 refrigerant ¹
Unique air flow distribution allows pan product to maintain 33° - 41°F
Automatic, hot gas condensate evaporator
Non-corrosive, plasticized fin evaporator coil
Easily serviceable, back mounted compressor
Expansion valve system

CABINET ARCHITECTURE

2" non-CFC polyurethane foam insulation
Smooth, polished chrome door handles
Spring loaded, self closing doors
Magnetic snap-in door gaskets
Heavy-duty, epoxy-coated steel shelves
8" deep, full length nylon cutting board
Insulated lid
Completely enclosed, vented and removable case back
6" adjustable stainless steel legs

MODEL FEATURES

(18) 1/6 size recessed pans, 4" deepRemovable interior tub below pansElectronic controller w/digital display & hi-low alarmField rehingeable doors

¹ R-290 refrigerant meets all federal and state regulatory requirements.



Toll-Free: 800-523-7138 Phone: 215-244-1400 Fax: 215-244-9579

539 Dunksferry Road Bensalem, PA 19020 www.continentalrefrigerator.com

APPROVAL:

Model Specifications

DIMENSIONAL DATA 17.0 (481 cu l) Net Capacity (cu. ft.) 1/6 Size Pans (4" deep) 18 Width, Overall (in.) 60 (1524 mm) Depth, Overall (in.) (incl. bumpers) 35 (890 mm) Depth, Cutting Board (in.) 8 (203 mm) Height, Overall (in.) (incl. 6" legs) 43 1/4 (1099 mm) Shelf Area (sq. ft.) 8.1 (.8 sq m) No. of Shelves 2 No. of Doors 2 Interior Depth (in.) See Drawing 26 1/4 (667 mm) Interior Height (in.) Interior Width (in.) 56 (1422 mm)

REFRIGERANT DATA

Condensing Unit Size (H.P.)	1/3+
Capacity (BTU/Hr)*	2560

ELECTRICAL DATA

Voltage (int'l)	115/60/1 (220/50/1)
Total Amps (int'l)	5.8 (4.4)
10 ft. Cord/Plug [attached] (int'l)	Yes (No)

SHIPPING DATA

Weight (lbs.)	322 (146 kg)
Height - Crated (in.)	43 1/4 (1099 mm)
Width - Crated (in.)	68 (1727 mm)
Depth - Crated (in.)	37 1/4 (946 mm))

* Rating @ +25°F evaporator, 90°F ambient

Figures in parentheses reflect metric equivalents rounded to the nearest whole unit.





Toll-Free: 800-523-7138 Phone: 215-244-1400 Fax: 215-244-9579

539 Dunksferry Road Bensalem, PA 19020 www.continentalrefrigerator.com

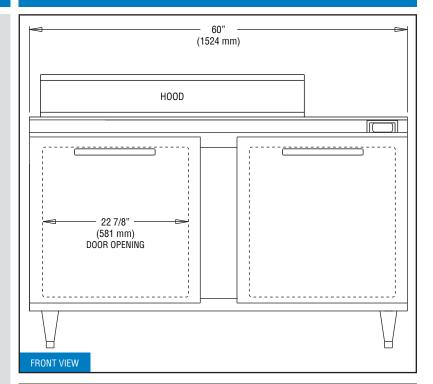
Due to our continued efforts in developing innovative products, specifications subject to change without notice.

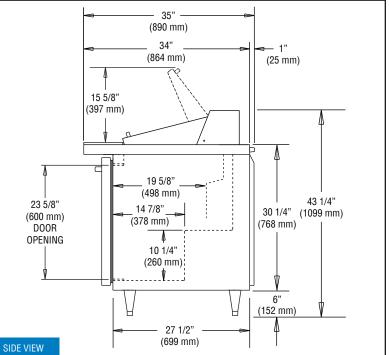


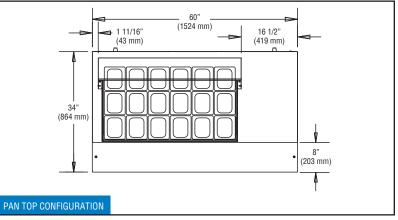




Model Plan Views







© Copyright 2020. Continental Refrigerator. A Division of National Refrigeration & Air Conditioning Products, Inc.