# LCA-1 LP (w/ Scholle 1910LX)

17.8" x 19.5" x 10.6" (45.2cm x 49.5cm x 26.9cm)



- Accommodates one 1/2gal (1.9L) bag-in-box (BIB) container
- Compact, low-profile design accommodates a variety of spaces
- Hot water dispense button
- Preset for push-and-hold continuous dispense for self-serve applications
- Ready, power and warning LED lights communicate machine status
- Under 18" tall

Agency:

Dispense: Push Button







#### Additional Features

Hot Water Button

Servers and airpots sold separately

## **Specifications**

**Product #:** 44100.0000

Product Ratio: 25:1-100:1
Connector: Scholle 1910LX
Water Access: Plumbed

Finish: Black

#### **Electrical & Capacity**

Volts	Amps	Watts	Cord Attached	Plug Type	8oz cups/hr 236ml cups/hr	Input H <sup>2</sup> O Temp.	Phase	# Wires plus Ground	Hertz
120	12	1440	Yes	NEMA 5-15P	585	60°F (15.5°C)	1	2	60

## Plumbing Requirements

- ramenig requirements							
PSI	kPa	Fitting Supplied	Water Flow Required (GPM)				
20-90	138-621	1/4" Male Flare Fitting	-				

#### **CAD Drawings**

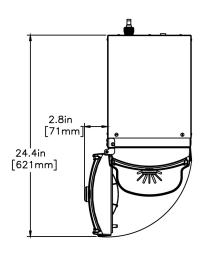
2D	Revit	KLC
•		

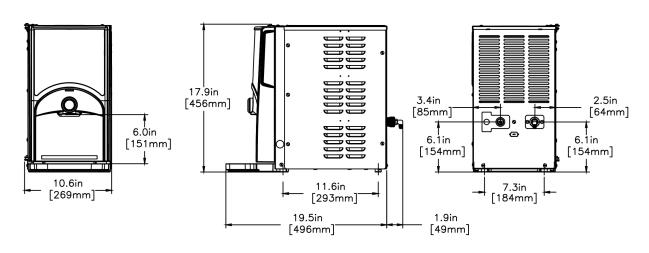
Created on:

01/27/2017



BUNN® reserves the right to change specifications and product design without notice. Such revisions do not entitle the buyer to corresponding changes, improvements, additions or replacements for previously purchased equipment. For most current specifications and other info visit bunn.com.







Unit				Shipping				
	Width	Height	Depth	Width	Height	Depth	Weight	Volume
English	10.6 in.	17.8 in.	19.5 in.	-	-	-	40.470 lbs	-
Metric	26.9 cm	45.2 cm	49.5 cm	-	-	-	18.357 kgs	-



# Related Products & Accessories: LCA-1 LP (w/ Scholle 1910LX)(44100.0000)







ADPTR/TUBE PKG, LCR/ LCA-1 W/SCH Q/C

Product #: 44100.0202

KIT, RISER 2.5" LCR/ LCA-1

Product #: 44100.0600

TUBE ASSY, PUMP.125ID LCR/LCA-1

Product #: 44713.1000

**BUNN**