

STAINLESS STEEL

DISHTABLES

WITH 3 COMPARTMENT DEEP DRAWN BOWLS



Tile Edge Design

DTC93-2020-9R Shown



*Bowls are located 12" in from machine. For other configurations, contact factory.

Must verify machine for Control Box or Drive Unit Interference.

10-1/2" EXTRA LARGE Bold Looking Backsplash with 2" return and tile edge



Deep Drawn Sinks

Seamless construction for unsurpassed strength and integrity.



	Length	Bowl	Drbrd. Size		
Model #	L	Size	D	Wt.	Cu.
DTC93-1620-6LorR	72"	16" x 20" x 12"	4"	200	42
DTC93-1620-7LorR	84"	16" x 20" x 12"	16"	220	52
DTC93-1620-8LorR	96"	16" x 20" x 12"	28"	240	59
DTC93-1620-9LorR	108"	16" x 20" x 12"	40"	275	66
DTC93-2020-8LorR	96"	20" x 20" x 12"	16"	260	59
DTC93-2020-9LorR	108"	20" x 20" x 12"	28"	285	66
DTC93-2020-10LorR*	120"	20" x 20" x 12"	40"	310	72

^{* 120&}quot; Dishtables have extra set of legs.

Item #:	Qty #:
<i>Model</i> #:	
Project #:	

FEATURES:

3 Compartment Sinks.

Tile edge for ease of installation.

One piece **Deep Drawn** sink bowls with large liberal 3" radius. Sink bowls positioned to optimize maximum work surface area.

CONSTRUCTION:

All TIG welded.

16 Gauge Stainless Steel (14 Gauge Upgrade Available).

Stainless Steel Legs and Cross Bracing.

Stainless Steel Bullet Feet.

Gussets welded to Stainless Steel Channels.

Welded areas blended to match adjacent surfaces and to a satin finish.

MECHANICAL:

One set of faucet holes in splash punched on 8" centers. (Faucet not included)

Waste drains are 1 1/2" IPS and are included.

Accessories	Model #
18" Stainless Steel Undershelf	DTA-SS-18
24" Stainless Steel Undershelf	DTA-SS-24
14 Gauge Stainless Steel Upgrade	DTA-49
16" x 20" Prerinse Basket with Welded Slide Bar	DTA-69
20" x 20" Prerinse Basket with Welded Slide Bar	DTA-62
16" X 20" Prerinse Slide Bar	DTA-65
20" X 20" Prerinse Slide Bar	DTA-63
Faucet Hole Modification	K-472

Overhead Rack Shelves and Faucets Available.



Customer Service Available To Assist You 1-800-645-3166 8:30 am - 7:00 pm E.S.T.

Email Orders To: customer@advancetabco.com. For Smart Fabrication™ Quotes, Email To: smartfab@advancetabco.com or Fax To: 631-586-2933

NEW YORK Fax: (631) 242-6900 **GEORGIA** Fax: (770) 775-5625

TEXAS Fax: (972) 932-4795

NEVADA

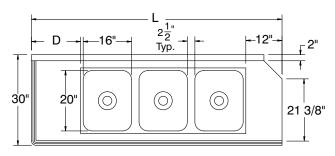
Fax: (775) 972-1578

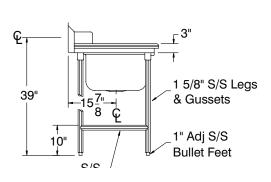
ALL DIMENSIONS ARE TYPICAL TOL \pm .500"

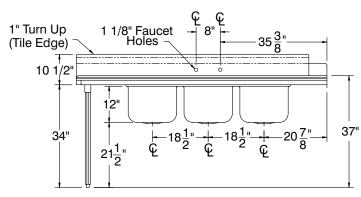
SEE DISH MACHINE COMPATIBILITY CHART TO ENSURE PROPER FIT

Dish Machine Compatibility Chart can be found on our website at www.advancetabco.com under "Product Support"

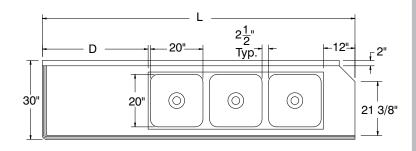
DTC93-1620 Series

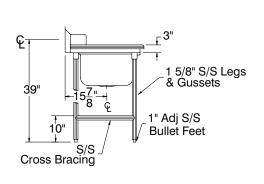


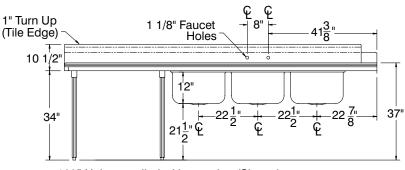




DTC93-2020 Series







120" Units supplied with extra leg (Shown)

