



# Underbar Hand Sinks w/ Cabinet Base 📧



### 20" and 25" Wide Units - Deep Drown Bowl

Featuring Deep Drawn Seamless Bowl





### **PRHSC-19 Series**

20" Wide Units With Splash Mount Faucets



**PRHSC-24 Series** 25" Wide Units With Deck Mount Faucets

## **FEATURES:**

One piece Deep Drawn sink bowl measuring 10" x 14" x 7". All stainless steel enclosed cabinet base with hinged door. Provides space for extra storage.

7" backsplash.

Stainless steel with adjustable stainless steel bullet feet.

PRHSC-24 Series has rear deck for extra storage

#### **MECHANICAL:**

PRHSC-19 Series: Includes 4" O.C. K-125 splash mount swing spout faucet

PRHSC-24 Series: Includes 4" O.C. K-51 deck mount swing spout faucet

All faucets meet federal lead free standards.

1 1/2" IPS drain

#### **MATERIAL:**

20 gauge, 300 stainless steel

Legs: 1 5/8" O.D. 18 gauge, 300 stainless steel legs with 1" adjustable stainless steel bullet feet

Conforms To NSF 61/9 Lead Free Requirements

20" WIDE Model #	Size W x L x H	Approx. Weight		25" WIDE Model #	Size W x L x H	Approx. Weight	Approx. Cu. Ft.	Drain Location (B)
PRHSC-19-12	20" x 12" x 36"	78 lbs.	9	PRHSC-24-12	25" x 12" x 36"	83 lbs.	10	10"
PRHSC-19-18	20" x 18" x 36"	80 lbs.	9	PRHSC-24-18	25" x 18" x 36"	85 lbs.	10	15"

MARNING: Equipment that include faucets on this page may contain a chemical known to the State of California to cause cancer, birth defects or other reproductive harm.



Customer Service Available To Assist You 1-800-645-3166 8:30 am - 8:00 pm E.S.T.

For Orders & Customer Service:

Email: customer@advancetabco.com or Fax: 631-242-6900

For Smart Fabrication™ Quotes:

Email: smartfab@advancetabco.com or Fax: 631-586-2933

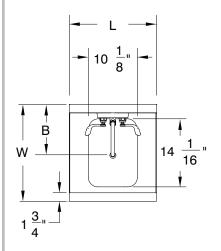
### **DIMENSIONS and SPECIFICATIONS**

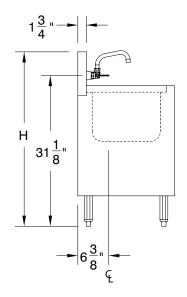
TOL Overall: ± .500" Interior: ± .250"

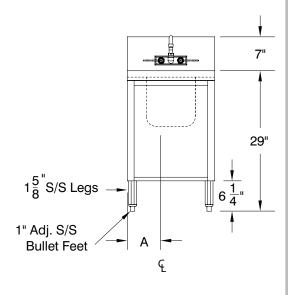
ALL DIMENSIONS ARE TYPICAL

#### **PRHSC-19 Series**

Shown with optional wrist handles







#### **PRHSC-24 Series**

Shown with optional wrist handles

