

STAINLESS STEEL Pass-Thru Ice Bins 36" Wide

| | 1 | | |
|----|---|---|--|
| | | | |
| ų. | | Ų | |

FEATURES:

12" deep insulated ice bin. Stainless steel legs & adjustable bullet feet with welded cross-bracing front to back.

CRPT-2436-7 has a 7-Circuit cold plate sealed into the bottom.

MECHANICAL:

1" IPS drain - non-cold plate bin. 1/2" IPS drain - cold plate bin.

MATERIAL:

Ice Bin and Front Apron: 22 gauge, 300 stainless steel Sides: 20 gauge, 430 stainless steel

Understructure: 22 gauge galvaneal front/back; 11 gauge electrogalvaneal leg channel

Legs: 1 5/8" O.D. heavy duty stainless steel with adjustable stainless steel bullet feet

Cold Plate: Cast aluminum with 7 circuits (5 syrup and 2 water lines) with 5/16" diameter stainless steel bump and swedge ends (for model # CRPT-2436-7 only)

Ice Bin Insulation: Foam Insulation

OPTIONAL:

SU-13 - 10-circuit cold plate upgrade (CRPT-2436-7 only)

SU-40 - Prep unit for installation of speed rail

SU-61 - Special sizing

SSC-PT - Sliding cover for pass-thru ice bin

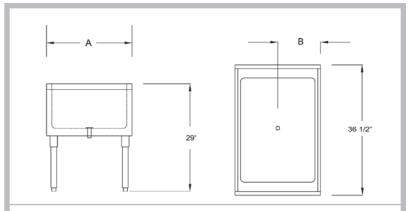
| Model # | (A) | (B) | lce Bin Capacity | Approx. Weight | Approx. Cu. Ft. |
|-------------|-----|-----|---------------------|-------------------|--------------------|
| CRPT-2436 | 24" | 12" | 210 lbs. | 80 lbs. | 13 |
| CRPT-2436-7 | 24" | 12" | 210 lbs. | 115 lbs. | 13 |

| ltem #: | Qty #: |
|------------|--------|
| Model #: | |
| Project #: | |

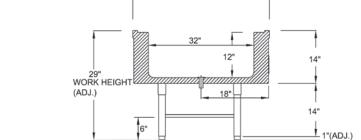
DETAILS and SPECIFICATIONS

TOL Overall: ± .500" Interior: ± .250"

ALL DIMENSIONS ARE TYPICAL

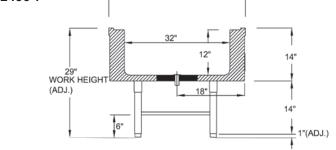






36 1/2





36 1/2



Customer Service Available To Assist You 1-800-645-3166 8:30 am - 8:00 pm E.S.T.

For Orders & Customer Service: Email: customer@advancetabco.com or Fax: 631-242-6900 For Smart Fabrication™ Quotes:

Email: smartfab@advancetabco.com or Fax: 631-586-2933

ADVANCE TABCO is constantly engaged in a program of improving our products. Therefore, we reserve the right to change specifications without prior notice. © ADVANCE TABCO, SEPT. 2019 REF-W