



TWO STATION WALL MOUNTED SINK WITH TUBULAR SUPPORTS

ELECTRONIC OPERATED





K-175 Electronic Faucets Included On All "EF" Models

Item #:	Qty #:
Model #:	
Project #:	





FEATURES:

8 1/2" high backsplash.

8" sink bowl depth.

Two stainless steel "Z" brackets supplied each unit.

One K-6 3 1/2" rear basket drain.

Two tubular stainless steel support brackets that allow full clearance underneath.

Electronic Operated: Includes two K-175 Electronic Faucets.

CONSTRUCTION:

All TIG welded.

Welded areas blended to match adjacent surfaces and to a satin finish.

Die formed tubular wall brackets.

MATERIAL:

All 14 gauge type "304" stainless steel.

1 5/8" tubular "304" stainless steel wall brackets.

Stainless steel gussets.

MECHANICAL:

Single faucet hole punch at each station.

		# of	# of		Cu.
Model #	Length	Faucets	Wall Supports	Wt.	Ft.
FS-WM-40EF	40"	2	2	65 lbs.	15



MULTI-STATION ACCESSORIES & REPLACEMENT PARTS QTY: Model **Description** K-13 K-175 **€ K-6** 3 1/2" Drain (1 1/2" I.P.S.) **K-06** Splash Mount Faucet Mounting Kit **K-13** Stainless Steel Soap Dispenser (Wall Mount Only) **K-175** Single Hole, Splash Mounted 3-1/2" Electronic Faucet **K-411** Strainer Plate for 3-1/2" Drain K-508 Special Sizing Charge (Larger Size Cut Down To Smaller Size) **TA-19** Adjustable Stainless Steel Wall Mount Flange

Ships UPS

Standard Faucets conform to NSF 61 Standard 9 and compliance to AB 1953 Standards.

MARNING: Equipment that include faucets on this page may contain a chemical known to the State of California to cause cancer, birth defects or other reproductive harm.



Customer Service Available To Assist You 1-800-645-3166 8:30 am - 7:00 pm E.S.T.

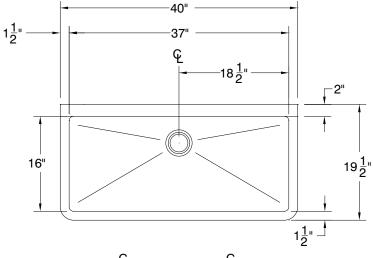
For Orders & Customer Service:

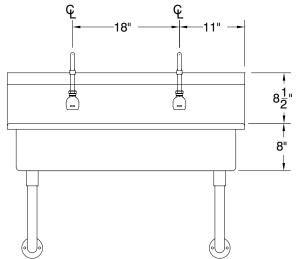
Email: customer@advancetabco.com or Fax: 631-242-6900

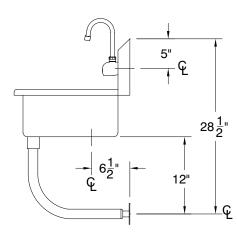
For Smart Fabrication™ Quotes:
Email: smartfab@advancetabco.com or Fax: 631-586-2933

TOL ± .500" ALL DIMENSIONS ARE TYPICAL

FS-WM-40EF







65 Lbs.

