



THREE STATION FLOOR MOUNTED SINK WITH TUBULAR LEGS

TOE-PUSH OPERATED



FEATURES:

8 1/2" high backsplash.

8" sink bowl depth.

Two stainless steel "Z" brackets supplied each unit.

One K-6 3 1/2" rear basket drain.

Tubular stainless steel legs with flanged feet.

One stainless steel support shelf with rear turn-up.

Toe-Push Operated: Includes three **K-104** toe-push valves & three **K-121** spouts.

CONSTRUCTION:

All TIG welded.

Welded areas blended to match adjacent surfaces and to a satin finish.



Foot Valves Included On All "FV" Models

Item #:	Qty #:	_
Model #:		_
Project #:		_





MATERIAL:

All 16 gauge type "304" stainless steel. 1 5/8" tubular "304" stainless steel legs. Stainless steel gussets.

MECHANICAL:

Single faucet hole punch at each station.

		# OT	# OT			
Model #	Length	Spouts	Pedals	Wt.	Cu.Ft.	
FC-FM-60FV	60"	3	3	129 lbs.	30	



MULTI-STATION ACCESSORIES & REPLACEMENT PARTS Model **Description** QTY: **₩** K-6 3 1/2" Drain (1 1/2" I.P.S.) K-121 **K-06** Splash Mount Faucet Mounting Kit K-104 Stainless Steel Soap Dispenser (Wall Mount Only) **K-13 K-104** Toe-Push Valve Assembly K-411 **K-121** Single Hole, Splash Mounted 3-1/2" Gooseneck Spout **K-411** Strainer Plate for 3-1/2" Drain Special Sizing Charge (Larger Size **K-508 TA-19** Cut Down To Smaller Size) **TA-19** Adjustable Stainless Steel Flanged Bullet Foot

= Ships UPS

Standard Faucets conform to NSF 61 Standard 9 and compliance to AB 1953 Standards.

MARNING: Equipment that include faucets on this page may contain a chemical known to the State of California to cause cancer, birth defects or other reproductive harm.



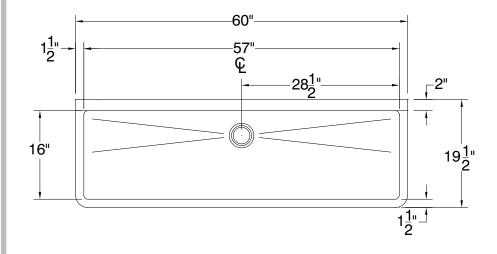
Customer Service Available To Assist You 1-800-645-3166 8:30 am - 7:00 pm E.S.T.

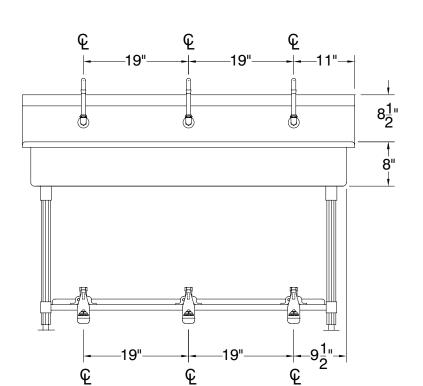
For Orders & Customer Service:

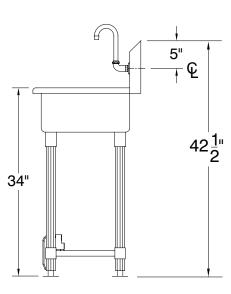
Email: customer@advancetabco.com or Fax: 631-242-6900

For Smart Fabrication™ Quotes: Email: smartfab@advancetabco.com or Fax: 631-586-2933 TOL ± .500" ALL DIMENSIONS ARE TYPICAL









129 Lbs.

